

The complex liverwort flora of the Faeroe Isles

Author: Damsholt, Kell

Source: Lindbergia, 40(5) : 14-38

Published By: Dutch Bryological and Lichenological Society and Nordic Bryological Society

URL: https://doi.org/10.25227/linbg.01090

BioOne Complete (complete.BioOne.org) is a full-text database of 200 subscribed and open-access titles in the biological, ecological, and environmental sciences published by nonprofit societies, associations, museums, institutions, and presses.

Your use of this PDF, the BioOne Complete website, and all posted and associated content indicates your acceptance of BioOne's Terms of Use, available at <u>www.bioone.org/terms-of-use</u>.

Usage of BioOne Complete content is strictly limited to personal, educational, and non - commercial use. Commercial inquiries or rights and permissions requests should be directed to the individual publisher as copyright holder.

BioOne sees sustainable scholarly publishing as an inherently collaborative enterprise connecting authors, nonprofit publishers, academic institutions, research libraries, and research funders in the common goal of maximizing access to critical research.

The complex liverwort flora of the Faeroe Isles

Kell Damsholt

K. Damsholt (kelld@snm.ku.dk), Natural History Museum of Denmark, Univ. of Copenhagen, Universitetsparken 15, DK-2100 Copenhagen Ø, Denmark

The liverwort flora of the Faeroe Isles is presented with distribution maps of the approximately 132 taxa recorded from the islands. The flora is the result of a climate with high yearly precipitation, relatively mild winters, and rainy summers, comparable to the Queen Charlotte Islands. The distribution and phytogeography of some Faeroese liverworts are discussed. Many taxa have an Atlantic or subatlantic distribution, probably indicating the route invading species took at the end of Pleistocene. Some taxonomic notes and annotations pertinent to Faeroese liverworts are included. *Calypogeia paludosa* Warnst. is reinterpreted as a variety of *C. fissa* (L.) Raddi.

The Faeroe Isles have a fairly rich liverwort flora, resulting from a climate with high yearly precipitation, relatively mild winters and rainy summers. The flora is comparable to that of the Queen Charlotte Islands on the Pacific coast of British Columbia, Canada, although the Faeroes are placed about 10° further to the north. The Faeroe and Queen Charlotte Islands do not have many true oceanic species in common; instead the Faeroes are characterized by many taxa with an Atlantic or subatlantic distribution, which probably indicates the route many invading species took at the end of Pleistocene. A few species have their only Nordic occurrences at the Faeroe Isles, including Acrobolbus wilsonii Nees, Aphanolejeunea microscopica (Taylor) A.Evans, Frullania teneriffae (F.Weber) Nees, Jungermannia paroica (Schiffn.) Grolle, Mastigophora woodsii (Hook.) Nees, Metzgeria leptoneura Spruce and Plagiochila carringtonii (Balf.) Grolle. The North American moss Bryum miniatum Lesq. also has its only known European occurrence at the Faeroe Isles, where only male plants have been found.

Geologically, the Faeroe Isles are a part of the North Atlantic basalt area and consist of Tertiary igneous formations (Rasmussen 1990). The strata are probably of Eocene–Oligocene age, and macrofossils of *Metasequoia* glyptostroboides H.H.Hu & W.C.Cheng (syn. *M. occidentalis* (J.S.Newberry) Chaney) have been found in interbasaltic layers of coal. Generally, intercalated sediments consist of layers of tuff, fluviatile conglomerates, clay and sandstone. Coal and clay strata occur on Suðuroy, Mykines and the western part of Vágar. A summary of the geology, soils, climate, flora and habitat diversity of the Faeroes is given in Lewinsky and Jóhansen (1987).

In preparation for the 2017 Nordic Bryological Society Excursion to the Faeroe Isles, an updated list of the liverwort taxa known to occur there is presented (Appendix 1), along with distribution maps and taxonomic and phytogeographic notes. Distributional data are based on herbarium collections (mostly in herb. C) that were checked and (for those in C) databased by the author. The excursion will take place on 2–9 July and is jointly organized by the author and Tomas Hallingbäck of the Swedish University of Agricultural Sciences, Uppsala. It is anticipated that a summary of our current knowledge of the Faeroese liverwort flora will be a useful resource to the excursion participants, and to the public.

The number of species and subspecies of liverworts known to occur on the islands is at present 132. The liverworts of the Faeroes include 40 genera of Jungermanniales (Acrobolbus Nees, Anastrepta (Lindb.) Schiffn., Anastrophyllum (Spruce) Steph., Anthelia (Dumort.) Dumort., Aphanolejeunea A.Evans, Bazzania Gray, Blepharostoma (Dumort.) Dumort., Calypogeia Raddi, Cephalozia (Dumort.) Dumort., Cephaloziella (Spruce) Schiffn., Chiloscyphus Corda, Cololejeunea (Spruce) Schiffn., Diplophyllum (Dumort.) Dumort., Douinia (C.E.O.Jensen) H.Buch, Eremonotus Lindb. & Kaal., Frullania Raddi, Gymnocolea (Dumort.) Dumort., Gymnomitrion Corda, Haplomitrium Nees, Herbertus Gray, Hygrobiella Spruce, Jungermannia L., Kurzia G.Martens, Lejeunea Libert, Lophozia (Dumort.) Dumort., Marsupella Dumort., Mastigophora Nees, Mylia Gray, Nardia Gray, Odontoschisma (Dumort.) Dumort., Plagiochila (Dumort.) Dumort., Pleurocladula Grolle, Pleurozia Dumort., Porella L., Ptilidium Nees, Radula Dumort., Saccogyna Dumort.,

14

This work is licensed under the terms of a Creative Commons Attribution 4.0 International License (CC-BY) <http://creativecommons.org/licenses/by/4.0/>. The license permits use, distribution and reproduction in any medium, provided the original work is properly cited.

Scapania (Dumort.) Dumort., Sphenolobopsis R.M.Schust. & Kitag. and Tritomaria Loeske), 6 genera of Metzgeriales (Aneura Dumort., Blasia L., Metzgeria Raddi, Moerchia Gottsche, Pellia Raddi and Riccardia Gray), and only five genera of Marchantiales (Conocephalum Hill, Lunularia Adans., Marchantia L., Preissia Corda and Riccia L.).

Sexual condition is characterized for most of the liverworts of the Faeroes (e.g. in Jensen 1901), of which about 65% are unisexual, about 25% are bisexual, and the rest have not been found fertile. They were probably all originally unisexual, but have completely lost sexuality (depleted one or both sexes). Taxa lacking both sexual and vegetative reproduction are extremely vulnerable to over-collecting.

History of the investigation of the liverwort flora of the Faeroe Isles

Christian Jensen collected bryophytes on 8 of the 18 islands of the Faeroes between 7 May and 14 July 1896. His ca 500 liverwort collections (stored in herb. C) were the main basis for his contribution on liverworts to the 'Botany of the Faeroes' (Jensen 1901), where he listed 95 species. He also studied some older collections, e.g. those made by E. Rostrup and C. A. Feilberg in the summer of 1867. Jensen later redetermined some of his own collections from the Faeroes during his work on 'Danmarks mosser' (Jensen 1915, 1923). Buch (1928) also corrected collections from the Faeroes stored in C.

Eva Clausen collected on 7 of the 18 islands of the Faeroes, in 1950, 1957, 1963 and 1970, resulting in ca 557 collections stored in C; in 1950 especially, some of the northern islands were investigated. New species from the Faeroes included *Jungermannia paroica, Lophozia heterocolpos* (C.Hartm.) M.Howe, *L. rubescens* R.M.Schust. & Damsh. (treated by Clausen as a small modification of *L. hatcheri* (A.Evans) Steph.), *Marsupella sprucei* (Limpr.) Bernet (in fact already reported by Jensen 1915), who revised his earlier record of *M. sparsifolia* (Jensen 1901) from Sandoy, Tindur), *Moerchia hibernica* (Hook.) Gottsche, *Riccardia incurvata* Lindb., *Scapania aspera* M.Bernet & Bernet (checked by David Long, herb. E) and *S. lingulata* H.Buch.

Anker Pedersen visited the Faeroes in July–August 1956, resulting in about 140 collections (in C) of liverworts especially from Suðuroy, including 43 species.

I visited 8 of the 18 islands of the Faeroes, in 1961, 1973, 2000 (Damsholt 2002b), and 2014 (with T. Hallingbäck), adding 404 collections of liverworts to herb. C. Species new to the Faeroes (cf. Ellis et al. 2016) included: Calypogeia azurea Stotler & Crotz, Conocephalum salebrosum Szweyk., Buczk. & Odrzyk, Jungermannia sphaerocarpa Hook., Lophozia debiliformis R.M.Schust. & Damsh., Pellia endiviifolia (Dicks.) Dumort., Plagiochila punctata Taylor, Porella obtusata (Taylor) Trevis. and Riccia beyrichiana Lehm. In 2015, I spent one week collecting with T. Hallingbäck on the northern islands and we added Cephaloziella spinigera (Lindb.) Warnst., Lunularia cruciata (L.) Lindb., Marsupella spiniloba R.M.Schust. & Damsh., Scapania calcicola (Arnell & J.Perss.) Ingham and Tritomaria exsectiformis (Breidl.) Loeske to the liverwort flora of the Faeroe Isles. The common species Blepharostoma trichophyllum (L.) Dumort. was also collected with gemmae for the first time in the Faeroes. In 2016, we again returned to the Faeroes, spent one week collecting on five islands, and added *Eremonotus myriocarpus* (Carrington) Lindb. & Kaal., *Marsupella adusta* (Nees) Spruce and *Radula complanata* ssp. *complanata* (L.) Dumort. (paroicous) to the Faeroese flora. British and American collectors including Andrews (1915), Alan Crundwell, John Birks, Averis and Averis (1991) and others have reported additional species, some of which I have not found.

Pleistocene refugia and their influence on the composition of the extant liverwort flora

Palynological studies indicate a sudden appearance of vascular plants in the Faeroes at the end of Pleistocene, but do not reveal anything about the bryophytes, some of which could have survived in refugia, high up in the mountains above the glaciers. The recent discovery (Grolle and Meister 2004) of Ptilidium pulcherrimum (Weber) Hampe and other species in Baltic amber dating from the Eocene (37-54.8 mya) demonstrates that some species from the early Tertiary can still be found reproducing sexually today. Other species of Tertiary age have lost sexuality over time (depletion of one or both sexes), including several species that lack gemmae and reproduce only by branching or fragmentation, e.g. Anastrophyllum donnianum (Hook.) Steph., Mastigophora woodsii, Pleurozia purpurea Lindb. and Scapania ornithopodioides (With.) Waddell. Today, these species are not found with sporophytes, but they could have been dispersed to the Faeroes by spores prior to Pleistocene.

In the Faeroes, such species became spatially fixed, except for the possibility of dispersal by fragments. Species like Anastrophyllum donnianum and Plagiochila carringtonii (the latter not reported from the northern isles) occur among stones in screes where putative refugia could have been situated, often on the northeast side of the highest mountains, probably above the upper margins of local Pleistocene glaciers. In the postglacial period, refugial species would have dispersed down the mountain slopes as they gradually became free of ice. This is especially likely for species able to disperse via spores or gemmae, e.g. Diplophyllum albicans (L.) Dumort., Frullania tamarisci (L.) Dumort. and Marsupella emarginata (Ehrh.) Dumort., all of which are very common today on grassy slopes and in ravines. Vegetative dispersal by fragments is possible in Ptilidium ciliare (L.) Hampe and may explain the general distribution of that species in Greenland (Damsholt 2013). Similarly, fragmentation may explain the general distribution of Mastigophora woodsii, P. ciliare and Pleurozia purpurea in the Faeroes, where these species are more or less frequent on humid grassy slopes.

The rocky ravines or clefts (gjógv) found in the Faeroes were formed after the retreat of the glaciers and are still developing today. They are floristically richer than any other habitat in the Faeroe Isles and include species from an earlier climatic period (e.g. the hypsithermal), such as *Acrobolbus wilsonii*, *Aphanolejeunea microscopica*, *Harpalejeunea molleri* (Steph.) Grolle, *Lejeunea patens* Lindb., *Metzgeria leptoneura* and *Radula aquilegia* (Hook.f. & Taylor) Gottsche, Lindenb. & Nees.

The mountain summit flora of the Faeroes

The soils of the Faeroe Isles are generally acidic, often with a thick organic horizon, are high in silt and low in clay-sized

particles, and are derived from the disintegration of basalt and tuff. The soil on mountain summits has been leached for a longer time than the soil below, probably resulting in acidification of the summits and creating habitats suitable for boreal and arctic-alpine species that are common on mountain summits of the Scandes. Examples of such species are Anthelia juratzkana (Limpr.) Trevis., Gymnomitrion apiculatum (Schiffn.) Mull.Frib., G. concinnatum (Lightf.) Corda, G. corallioides Nees, G. obtusum Lindb., Hygrobiella laxifolia (Hook.) Spruce (on wet rock walls of ravines), Jungermannia gracillima Sm., J. sphaerocarpa, Lophozia hatcheri, L. debiliformis, Marsupella adusta, M. brevissima (Dumort.) Grolle (several specimens have been found on Slættaratindur, the highest mountain on Eysturoy, and also in snow beds at the summit of Villingadalsfiall on Viðoy), M. spiniloba, M. sprucei, Nardia geoscyphus (De Not.) Lindb., Pleurocladula albescens (Hook.) Grolle (found only once, in snow beds at the summit of Villingadalsfjall, alt. 841 m), and Tritomaria quinquedentata (Huds.) H.Buch. The record of T. quinquedentata with gemmae from a lowland locality in the Faeroes, at Glyvursreyn, south of Tórshavn (Jensen 1915: 110) is remarkable; gemmae occur on the leaf apices of a plant growing as a pioneer on a rock surface. Gemmae could be responsible for the wide distribution of this species in the Faeroes, although they are very rarely found today.

Phytogeographic groups

The liverwort flora of the Faeroe Isles includes several groups of species with common biogeographic histories. Some of the more well-defined groups are discussed below.

Endemic

Species endemic to Europe including Turkey and Macaronesia: *Cololejeunea calcarea* (Libert) Schiffn., *Frullania fragilifolia* (Taylor) Gottsche, Lindenb. & Nees, *F. tamarisci ssp. tamarisci, Lejeunea patens, Riccardia incurvata, Scapania aspera, S. gracilis* Lindb.

In eastern North America *Frullania tamarisci* ssp. *tamarisci* is partly replaced by *F. tamarisci* ssp. *asagrayana* (Mont.) S.Hatt. This is possibly an example of imperfect subspeciation dating back to the opening of the Atlantic Basin ca 60 mya, with subsequent introgression between southeastern (ssp. *asagrayana*) and northeastern (close to ssp. *tamarisci*) populations (Schuster 1983: 433).

Cosmopolitan

Cosmopolitan species: *Aneura pinguis* (L.) Dumort., *Metzgeria conjugata* Lindb., *M. leptoneura. Metzgeria leptoneura* is really subcosmopolitan, in oceanic and hyperoceanic areas; part of its range is recent, but it is surely relictual in North America (Schuster 1983: 501). Dispersal is probably via spores.

Bipolar

16

Bipolar species: Anthelia juratzkana (Limpr.) Trevis., Cephalozia bicuspidata (L.) Dumort. s.l., C. pleniceps (Austin) Lindb., Cephaloziella divaricata (Sm.) Schiffn., C. varians (Gottsche) Steph., Chiloscyphus coadunatus (Sw.) J.J.Engel & R.M.Schust., Lophozia excisa (Dicks.) Dumort., L. hatcheri, L. heterocolpos, Marsupella sprucei, Metzgeria violacea (Ach.) Dumort. (syn. M. fruticulosa (O.F.Müll.) A.Evans), Ptilidium *ciliare*. Schuster (1983: 597) noted that 70–75% of bipolar liverworts are bisexual and ca 50% develop gemmae, concluding that dispersal effectiveness is enhanced by both bisexuality, which promotes fertilization and spore production, and by vegetative propagation.

Oceanic

Oceanic species: Anastrepta orcadensis (Hook.) Schiffn., Anastrophyllum donnianum, Douinia ovata (Dicks.) H.Buch, Frullania teneriffae, Marsupella adusta, Mastigophora woodsii, Pleurozia purpurea, Scapania ornithopodioides.

Liverworts common to the Faeroes and Pacific North America are true oceanic species, occurring in the western parts of both the New World and the Old World. Most of these species are of Tertiary age and were probably dispersed to the Faeroes after the deposit of the last of the three basaltic series (not having been able to survive a period with lava deposition). The climate of northern Laurasia at the end of the Cretaceous period before the breaking-up and creation of the Atlantic is described as being more humid and milder than today. It is therefore possible that the oceanic bryoflora of northwestern Europe once had a continuous distribution across northern Laurasia to Pacific North America. The Faeroes were formed by volcanic activity in the early part of the Tertiary. As the climate cooled in the northern zone and the Atlantic opened up, separating the continents, the bryoflora may have extended southwards to suitable climates in both Atlantic Europe and Pacific North America, and then survived only in these areas, explaining the similarity of the floras. These areas would later become centers of dispersal. Bryum miniatum, known from the west coast of North America, is an example of a moss with an oceanic distribution.

In the Faeroes *Anastrepta orcadensis* is frequently found with gemmae, while in Pacific North America it is dispersed by fragments (Schofield 2002). Schuster (1983: 496, 518, Fig. 21) suggested that *A. orcadensis* is a Tertiary relict with an almost continuous boreal distribution, which has suffered restriction through regional extinctions during extensive periods of low precipitation, mainly in the Pleistocene. Female plants are only known from areas with high humidity: Jørgensen (1896, 1902) reported perianths from western Norway; and in *Hallingbäck & Damsholt 16-006* from Grønaskarðskil (in C) the plants are gynoecial.

Anastrophyllum donnianum is not found with sex organs in the Faeroe Isles. It is apparently a relict that had a wider distribution in the Tertiary.

Douinia ovata is a relictual species that probably had a wider postglacial range during the hypsithermal period (Schuster 1988: 136). In the Faeroes *D. ovata* is mainly found on low-lying boulders below the upper basaltic layers in the eastern parts of the isles (e.g. *Hallingbäck & Damsholt 16-001*, with sporophytes, C).

Frullania teneriffae, not recorded with sporophytes from the Faeroes, was recently reported from Douglas Island, southeast Alaska (*Seppelt 27041*), which consequently places this liverwort in the group of true oceanic species, unless the Alaskan collection represents a modification of *F. tamarisci* ssp. *nisquallensis* (Sull.) S. Hatt. with inconspicuous or only sporadically occurring ocelli.

Marsupella adusta is recorded from Pacific North America (Godfrey 1977) and was found in the Faeroes in 2016 (*Hallingbäck* 48677, C). *Mastigophora woodsii* is not known with sex organs and is probably only spread by fragments. It is another Tertiary relict with a putative antipodal origin.

Pleurozia purpurea is not known with sex organs from the Faeroes, and is probably dispersed by fragments.

Scapania ornithopodioides is not known with sex organs. Gemmae are very rare in Great Britain and are not known from the Faeroes. Like *M. woodsii*, *S. ornithopodioides* is a Tertiary relict with a putative antipodal origin.

Amphiatlantic

Amphiatlantic species: Jungermannia gracillima, Lejeunea cavifolia (Ehrh.) Lindenb., Marsupella funckii (F.Weber & D.Mohr) Dumort., Odontoschisma sphagni (Dicks.) Dumort., Pellia epiphylla (L.) Corda, Radula complanata ssp. lindenbergiana (C.Hartm.) R.M.Schust., Riccardia chamedryfolia (With.) Grolle (holarctic), Scapania lingulata.

Radula complanata ssp. complanata, which is paroicous, has only been found once on the Faeroe Isles, on the bark of the stem of a planted Acer campestre L. in a local park (Tórshavn, Viðarlundin, 2016, Hallingbäck & Damsholt 16-024, C).

Atlantic

Atlantic species: Acrobolbus wilsonii, Aphanolejeunea microscopica, Harpalejeuna molleri, Herbertus stramineus (Dumort.) Trevis., Plagiochila punctata, P. spinulosa (Dicks.) Dumort., Radula aquilegia, Saccogyna viticulosa (L.) Dumort.

Also sometimes called oceanic or euoceanic species, these plants occur in the Atlantic isles (Great Britain, Ireland, Macaronesia, etc.), western France, and northwest Spain, but are not known from western North America. The Atlantic species of the Faeroe Isles are interpreted as probably being postglacial hypsithermal immigrants, where sex expression was suppressed in some species following climate change, and these species only persist as vegetative populations today. A similar loss of fecundity probably caused by failing wind pollination was reported from populations of ordinary western European grasses like Ammophila arenarea (L.) Link and Thinopyrum junceiforme (Á.Löve & D.Löve) Á.Love, which are only known from the very few sand dunes of the Faeroe Isles (Ostenfeld 1906: 53). Similarly, the absence of Betula L. on the Faeroes could be explained by climatic difficulties in pollination (as well as herbivory by sheep).

In the Faeroes, only female plants of *Acrobolbus wilsonii* are known, and sporophytes of *Aphanolejeunea microscopica* are not known.

The sporophytes of *Harpalejeunea molleri*, *Plagiochila punctata* and *P. spinulosa* are unknown. The two *Plagiochila* species are probably dispersed by fragments, like *P. asplenioides* ssp. *porelloides* (Nees) R.M.Schust. (Schuster 1983: 474).

Herbertus stramineus is considered to be an exclusively Atlantic species; the population in the unglaciated southern Appalachians of eastern North America is referred to *H. tenuis* A.Evans (syn. *H. aduncus* ssp. *tenuis* (A.Evans) H.A.Mill.). The Icelandic population that was included by Schuster (1983: 487, Fig. 2) in *H. aduncus* (Dicks.) Gray *s.l.* represents *H. stramineus* (Jóhannsson 1999), which was excluded from the liverwort flora of Pacific North America by Schofield (2002). Only male plants are found at the Faeroes.

A male plant of *Radula aquilegia* from the Faeroes is illustrated in Damsholt (2002a, pl. 241, 2) Sporophytes have not been found in the Faeroes and are rare in Great Britain. Distribution: western Europe, Great Britain, northwest Spain, Macaronesia, the Himalayas and China.

A gynoecial specimen of *Saccogyna viticulosa* from the Faeroes is illustrated in Damsholt (2002a, pl. 157). Sporophytes have very rarely been found in Great Britain.

Subatlantic (suboceanic)

Subatlantic (suboceanic) species: Calypogeia arguta Nees & Mont., C. azurea, Cololejeunea calcarea, Frullania fragilifolia, Jungermannia paroica, Lejeunea patens, Metzgeria violacea, Odontoschisma sphagni, Porella obtusata, Riccardia incurvata, Scapania aspera, S. gracilis.

In North America *Cololejeunea calcarea* is replaced by *C. biddlecomiae* (Pearson) A.Evans, a speciation event that occurred after the opening of the Atlantic 50–60 mya (Schuster 1983: 287).

Jungermannia paroica has a western European distribution (Great Britain, France, Belgium and Germany). It has been found in the Faeroes with sporophytes (Damsholt 2002a, pl. 82, 2–3). A recent collection (*Hallingbäck & Damsholt* 16-061) had leaf cells with 2–13 oil-bodies, whereas sympatric J. obovata had the ordinary 2–6 oil-bodies per cell.

In the Faeroes, *Lejeunea patens* produces perianths frequently, but sporophytes only occasionally. It has an Atlantic-Mediterranean distribution.

Metzgeria violacea (syn. *M. fruticulosa*) occurs in Chile, Argentina, the Pacific Northwest, and northwestern and central Europe (Grolle and So 2003). It may have an antipodal origin.

Formerly treated as an amphiatlantic and suboceanic plant (Alaska, British Columbia), *Odontoschisma sphagni* is in fact probably boreal and was recently recorded from the high Arctic, in northwest Svalbard (Ellis et al. 2016). In Europe *O. sphagni* is considered to be a subatlantic species. It is rarely found with sporophytes in Great Britain.

Porella obtusata has an Atlantic-Mediterranean distribution (Italy, Tunisia, Portugal, Spain, etc.). The sporophyte is not known from the Faeroes and the British Isles.

Both *Scapania aspera* and *S. gracilis* are normally found with gemmae, but these have not been reported from the Faeroes. One of the many Faeroese collections of *S. gracilis* in herb. C has sporophytes. *Scapania aspera* is very rarely collected in the Faeroes and I have not heard reports of reproductive structures.

Liverworts known from neighboring countries but not yet recorded from the Faeroe Isles

Species known from Great Britain, western Norway and Iceland

Anastrophyllum minutum (Schreb.) R.M.Schust., A. sphenoloboides R.M.Schust. (Norway, Sweden, and Greenland), Athalamia (Clevea) hyalina (Sommerf.) S.Hatt., Chiloscyphus minor (Nees) J.J.Engel & R.M.Schust. (not known to Great Britain), Cladopodiella francisci (Hook.) Jørg., Frullania dilatata (L.) Dumort., Harpanthus flotovianus (Nees) Nees, Jungermannia hyalina Lyell, Lepidozia reptans (L.) Dumort., Lophozia atlantica (Kaal.) Mull.Frib., L. badensis (Gottsche) Schiffn., L. bicrenata (Schmidel) Dumort., L. gillmanii (Austin) R.M.Schust., L. longidens (Lindb.) Macoun, L. quadriloba (Lindb.) A.Evans, Marsupella boeckii (Austin) Kaal., M. commutata (Limpr.) Bernet (besides central Europe only known from south Greenland and Iceland), M. condensata (C.Hartm.) Kaal., M. sphacelata (Lindenb.) Dumort., Nardia compressa (Hook.) Gray, N. breidleri (Limpr.) Lindb., Odontoschisma macounii (Austin) Underw. (arctic-alpine, from central and northern Norway and Norrland, Sweden; not likely to occur in the Faeroe Isles), Reboulia hemisphaerica (L.) Raddi, Scapania curta (Mart.) Dumort., S. gymnostomophila Kaal., S. cuspiduligera (Nees) Müll.Frib., S. hyperborea Jørg. (? not seen with gemmae, cf. Damsholt & Hallingbäck in Ellis et al. 2016: 250), S. paludicola Loeske & Müll.Frib., Tetralophozia setiformis (Ehrh.) Schljakov, Tritomaria polita (Nees) Jørg., T. scitula (Taylor) Jørg. (not known from Great Britain).

Known from Great Britain and Norway

Anastrophyllum saxicola (Schrad.) R.M.Schust., Apometzgeria pubescens (Schrank) Kuwah., Bazzania trilobata (L.) Gray, Chiloscyphus fragrans (Moris & De Not.) J.J.Engel & R.M.Schust., C. profundus (Nees) J.J.Engel & R.M.Schust., Colura calyptrifolia (Hook.) Dumort., Diplophyllum obtusifolium (Hook.) Dumort., D. taxifolium (Wahlenb.) Dumort., Fossombronia foveolata Lindb., F. wondraczekii (Corda) Lindb., Gymnomitrion crenulatum Carrington, Herbertus hutchinsiae (Gottsche & Rabenh.) A.Evans (earlier H. aduncus ssp. hutchinsiae R.M.Schust.), H. norenus D.G.Long, D. Bell & H.H.Blom (earlier recorded from Norway as H. borealis Crundw.; H. norenus is also known from Scotland), *H. borealis* (only known from the type locality in Scotland), Kurzia sylvatica (A.Evans) Grolle (also known from Pacific North America, Schofield 2002), K. trichoclados (Müll.Frib.) Grolle (also known from Pacific North America), Lepidozia pearsonii Spruce, L. cupressina (Sw.) Lindenb., Leptoscyphus cuneifolius (Hook.) Mitt., Lejeunea ulicina (Taylor) Gottsche, Lindenb. & Nees, Marsupella alpina (Husn.) Bernet, M. andreaeoides Müll.Frib. (only known from western Norway), Odontoschisma denudatum (Nees) Dumort., Plagiochila exigua (Taylor) Taylor, Scapania aequiloba (Schwägr.) Dumort., Scapania compacta (Roth) Dumort. (this species was excluded from western North America by Hong (1980), and then reported from Pacific North America by Schofield (2002); thus it may be a relictual, true oceanic species), S. nemorea (L.) Grolle, S. nimbosa Lehm., S. umbrosa (Schrad.) Dumort., Trichocolea tomentella (Ehrh.) Dumort., Tritomaria exsecta (Schrad.) Loeske.

Known from Great Britain

Adelanthus decipiens (Hook.) Mitt., Bazzania pearsonii Steph., Lejeunea lamacerina (Steph.) Schiffn. (syn. L. planiuscula (Lindb.) Lindb.), Radula voluta (Ireland, western Scotland, Wales).

Lejeunea lamacerina is frequent in the western part of Great Britain. Jensen (1901: 123) reported this species from the Faeroes (Vágar, Reynsatindar, 676 m, C) as *L. cavifolia* var. *planiuscula* Lindb., but I consider this specimen to be a poor modification of *L. cavifolia*. Jensen (1915: 246)

18

also recorded *L. cavifolia* var. *planiuscula* from Ledreborg park, Denmark, revealing his broad interpretation of var. *planiuscula* compared to a modern concept (*L. lamacerina* has cells with 2–14 large oil-bodies, versus numerous smaller oil-bodies in *L. cavifolia*). The record of *L. lamacerina* from Vágar by Arnell (1956: 252) was probably based on Jensen's record of *L. cavifolia* var. *planiuscula*. According to Arnell (*l.c.*), *L. lamacerina* frequently occurs together with *Harpalejeunea molleri*, which is actually only represented in the Faeroes by a single record, from a cleft at Kalsoy, one of the northern islands.

Annotations

Calypogeia fissa (L.) Raddi var. paludosa (Warnst.) Damsh., comb. nov. Basionym: Calypogeia paludosa Warnst. Kryptogamen Flora der Mark Brandenburg, Laubmoose 1117. 1906. \equiv Kantia trichomanis var. paludosa (Warnst.) C.E.O.Jensen. Danmarks mosser, v. 1: 226. 1915. ≡ Calypogeia sphagnicola fo. paludosa (Warnst.) R.M.Schust. The Hepaticae and Anthocerotae of North America 2: 140. 1969. \equiv Calypogeia muelleriana fo. paludosa (Warnst.) Schljakov. Novosti Sistematiki Nizshikh Rastenii 15: 241. 1978. Syntypes: GERMANY. Brandenburg, Niederbarnim, Berlin, Moor südl. an der Chaussee Erkner-Gottesbrück zwischen Sphagnum, 23 Jan 1906, leg. E. Schultz, herb. Warnstorf no. 5184, ex herb. K. Müller, det. K. Buczkowska sub C. sphagnicola f. paludosa (S no. B20850), Ruppin, Neuruppin, Zippelsförde in einem Rasen von Sphagnum imbricatum, leg. Warnstorf (herb. ign.), Ostprignitz, Triglitz, Moorheide unter Sphagnum, leg. O. Jaap (herb. ign.), und an Gräben in der Heide, Apr 1895, leg. O. Jaap, herb. Warnstorf no. 3205, ex herb. K. Müller (S no. B20840), Kl. Pankow am Cressinsee, zwischen Sphagnum warnstorfii, 4 Aug 1898, leg. O. Jaap, herb. Warnstorf no. 3183, ex herb. K. Müller, det. K. Buczkowska sub C. sphagnicola f. paludosa (S no. B20841).

Warnstorf (1906) originally described Calypogeia paludosa from Sphagnum mires in Brandenburg, Germany. Jensen (1915) treated the same plant from Denmark as a variety of Kantia trichomanis (L.) Gray [= C. muelleriana (Schiffn.) Müll.Frib.]. Müller (1947) interpreted C. trichomanis var. paludosa as a hygrophytic expression of C. trichomanis. On the other hand, Bischler (1957) made C. paludosa a synonym of C. sphagnicola (Arnell & J.Perss.) Warnst. & Loeske, which has since been widely accepted. Schuster (1988: 32) stated that "Calypogeia muelleriana, even in phenotypes from fens or irrigated slopes, where one would expect to find lax modifications, seems always to develop the mod. densifolia" (syn. C. trichomanis var. adscendens Nees, fide Müller 1947). A Faeroese specimen of C. muelleriana mod. laxifolia from a fen (Porkerisvatn, SW of Torshavn Damsholt 73-173, C) with relatively remote and partly long-decurrent leaves with large cells is reinterpreted as a variety of C. fissa. It agrees with specimens from Denmark (in C) named K. trichomanis var. paludosa by Jensen. This change limits C. sphagnicola to the very small plant, not known from the Faeroes, with rather small cells and few oil-bodies per cell (usually 2-5), each composed of 2-4 spherules. By comparison, C. fissa var. paludosa has larger leaf cells with 4-12 oil-bodies per cell, each usually composed of several spherules. I redetermined a second collection from the Faeroes that was published by Boesen et al (1975: 75) as *C. sphagnicola* (Sandoy, W of Sandsvatn, in *Sphagnum* mire, 6 July 1973, *Damsholt* 73-097, in C) as *C. muelleriana*.

The problem, pointed out by Macvicar (1926: 320), "that the C. sphagnicola of European botanists, except those of Scandinavia and Britain, belongs to an allied "small species" C. paludosa Warnst.," is solved by including C. paludosa in C. fissa. This solution fits well with observations from Denmark (Jensen 1915, p. 229, Fig. 1-10), where C. sphagnicola is rare, whereas C. fissa var. paludosa is rather frequent in mires and fens (l.c., Fig. 10), and it also fits observations from the Faeroes. Perhaps C. sphagnicola is an arctic species with relictual occurrences in cold mires and fens of the Nordic countries and Britain, which in Denmark is easily mistaken for the larger helophytic C. fissa var. paludosa, as both have decurrent leaves. A recent study of Polish Calypogeia (Buczkowska et al. 2012) found C. sphagnicola to be haploid and C. paludosa diploid; furthermore, their phylogenetic analysis based on chloroplast DNA suggested that chloroplasts of C. paludosa were not inherited from C. sphagnicola.

Cephaloziella varians (Gottsche) Steph. A collection by C. Jensen (Borðoy, Ánir, at the settlement, 16 May 1896, in C) was listed as *C. divaricata* by Jensen (1901: 126) and as *C. hampeana* var. *amphigastriata* Douin by Jensen (1915: 217) "with small and numerous underleaves, these rarely larger and well developed, some shoots though, totally lack underleaves." Jensen (1923: 546) noted that "*C. hampeana* var. *examphigastriata* Douin, 1911, seems dropped by Douin (1920)," presumably as an expression of *C. hampeana* proper. The probably autoicous collection from Borðoy, Ánir, with underleaves, must then represent *C. varians* (syn. *C. arctica* Bryhn & Douin), the only record of this species from the Faeroes.

Lophozia debiliformis R.M.Schust. & Damsh. This species is distinguished by 1) frequently having underleaves of variable form, 2) often having leaves angularly divided to 0.4 of the length, 3) occasionally having three-lobed leaves and 4) having brownish gemmae. It occurs abundantly at the Faeroes. Some noteworthy collections (in C) include: Eysturoy, Gøtugjógv, 7 July 1896, leg. C. Jensen, published by Jensen (1901: 132) as J. alpestris var. amphigastriata v.n., with underleaves, and redetermined by Jensen (1915: 127) as J. alpestris var. gélida (Taylor) Müll.Frib., with "underleaves frequent on vegetative shoots, at the same stem of variable size and form, rudimentary or of irregular form, undivided or divided, sometimes large and lanceolate, varying in number, often rare"; Eysturoy, Slættaratindur, Damsholt 73-120, with 2-3 lobed leaves; Vágar, near the summit of Reynsatíndar, 29 May 1896, leg. C. Jensen, published by Jensen (1901: 132) as J. alpestris var. amphigastriata v.n., with underleaves, redetermined by Jensen (1915: 127) as var. minor Nees.

Lophozia sudetica (Nees ex Huebener) Grolle (earlier L. alpestris Auct.) differs from L. debiliformis in exclusively having concave, almost rotund leaves with lunate sinuses, usually having vinaceous pigmentation of the ventral leaf bases, and in having a rather thin stem (diameter 200–300 μ m) and red-brown gemmae. Lophozia sudetica is rare in the Faeroe Isles.

Marsupella funckii (F.Weber & D.Mohr) Dumort. This species was cited by Jensen (1901: 136) from Vágar, at the

northern end of Sørvágsvatn. This specimen was redetermined by Jensen (1915: 77) as a small modification of *M. emarginata*. Authentic *M. funckii* has been found on Streymoy, at Tórshavn, Viðarlundin, on well-trodden edge of the path near the entrance to the plantation, 3 July 1973, leg. J. Birks (Boesen et al. 1975: 76), a specimen not in C. See the map for additional recent records.

Porella obtusata (Taylor) Trevis., P. cordaeana (Huebener) Moore and P. platyphylla (L.) Pfeiff. are all known and mapped from the Faeroes. C. Jensen (1915: 241) named one of his own collections (Eysturoy, Eiði, Mølin, in C) P. laevigata var. Thuja Nees 1838, whereas Müller (1905-16) treated this specimen as Madotheca thuja (Dicks.) Dumort., a name that is sometimes interpreted as P. obtusata (Taylor) Trevis. Arnell (1956: 247) proposed the name P. thuja (Dicks.) C.E.O. Jensen, although Jensen had noted that var. thuja Nees was not conspecific with P. obtusata. Jensen himself (1915: 241) made the combination "P. thuja (Dicks.)" with no author reference, as he was unsure of the identity of Jungermannia Thuja Dicks. Paton (1999: 462) rejected P. thuja (Dicks.) Lindb. and M. thuja (Dicks.) Dumort. as synonyms of P. obtusata, apparently judging Dickson's type to be a different plant, and making all names based on J. Thuja Dicks. illegal. The case is difficult because, as mentioned by Paton (1999: 462), mimics of P. obtusata occur in both P. arborisvitae (With.) Grolle and P. platyphylla, and Dickson's type of J. Thuja may belong to either one. Porella obtusata lacks the acrid taste that distinguishes *P. arboris-vitae*, and Jensen (*l.c.*) noted that his plant lacked the distinct acrid taste of P. laevigata (Schrad.) Pfeiff. (syn. P. arboris-vitae). He furthermore described the leaves as not dentate, and chose not to refer his plant to P. obtusata ("P. thuja (Dicks.)") as Müller did, because the leaves in his opinion had wide ovate dorsal leaf lobes and narrow ovate ventral lobes only half as wide as the underleaves. In her key Paton (1999: 455) used the orientation of the ventral leaf lobes as a diagnostic character (suberect in *P. obtusata* and more often erect in *P. platyphylla*), but she ignored the relative width of the ventral lobes compared to the underleaves. Using the latter character, Jensen's collection from Eysturoy, Eiði, Mølin is P. obtusata (Damsholt and Hallingbäck in Ellis et al. 2016: 249), but could be interpreted 'a P. obtusata-like mimic of P. platyphylla.' A recent collection lacking an acrid taste and with erect ventral lobes (Eysturoy, Eiði, Mølin, crevices, below a dry, low rock wall, Damsholt 14-063, C) was identified as P. platyphylla and was collected at the same spot that Jensen's 1896 collection came from. Porella obtusata was also found in 2016 growing on the bark of Acer campestre in Viðarlundin, Tórshavn, together with Radula complanata ssp. complanata (paroicous), similar to the way that R. complanata ssp. complanata and P. platyphylla usually are found growing together on the Continent. Porella arboris-vitae (earlier P. laevigata), is not proven to occur in the Faeroe Isles.

Riccardia incurvata Lindb. The status of this species is controversial. A recent record from Zackenberg, east Greenland, leg. and det. K. Hassel, in herb. TRH (Damsholt 2013: 512) was redetermined by the collector to be *R. latifrons* (Lindb.) Lindb. *Riccardia incurvata* is a unisexual plant with a chromosome count of n = 10 (Müller 1951–1958), the basal number in the genus. This species is not present in

western North America. In Europe *R. incurvata* has a subatlantic distribution including northern Iceland, and in Asia it is recorded from Siberia. One of the two collections from the Faeroes was from a cleft on northern Streymoy (gjógv at Haldarsvik; *E. Clausen 2092*, in C), listed in Clausen's notebook as "? *R. multifida*"; the second (*A. Pedersen 56-133*, in C) from Suðuroy was a male plant.

Riccardia latifrons ssp. arctica R.M. Schust. & Damsh. A specimen of this taxon from Suðuroy, Oyrnafjall, slope west of the mountain summit, with fens, *Damsholt 20-078* (in C) and recent collections (e.g. Vágar, near Tormansgjógy, 2016, *Hallingbäck & Damsholt 16-105*) are the only examples of *Riccardia* from the Faeroes that lack botryoidal oil-bodies when fresh.

Excluded species

Cephalozia lunulifolia (Dumort.) Dumort. (syn. *Cephalozia media* Lindb.). This plant was reported by Jensen (1901: 126) from Suðuroy, Trongisvágur, ca 300 m, with sporophyte (in C), but this specimen was later redetermined as *C. pleniceps* (Jensen 1915: 198). I have not seen the specimen that Jensen (1901: 126) cited from Streymoy, Glyvursreyn, barren, 4 July 1896.

Frullania jackii Gottsche. This plant was reported by Jensen (1901: 123; 1915: 250) from Streymoy, Kaldbaksbotnur, on the top of low-lying large stones, alt. 50 m, barren, 18 July 1895, leg. H. G. Simmons. This specimen was redetermined by Jensen as *F. teneriffae* (Jensen, 1923: 548) with the comment: "poor material, with unusually wide underleaves." I verified the identity of the specimen in 2015 and checked it against *Jubula hutchinsiae* (Hook.) Dumort.

Frullania microphylla (Gottsche) Pearson. Boesen et al. (1975: 75) listed two Faeroese specimens of *F. microphylla*. One of these, collected on Kalsoy, Syðradalur, on shaded rocks in a northeast-facing ravine, near sea level, 30 June 1973, leg. J. Birks, was redetermined by the collector as *F. tamarisci* var. *cornubica* Carrington. The other, also cited by Paton (1999: 471), from Streymoy, gjógv in Vestmanna, 9 June 1896, leg. C. Jensen (in C) is a mix of *F. fragilifolia* and *F. tamarisci* var. *cornubica* (Damsholt 2002a: 604).

Jungermannia hyalina Lyell in Hook. was published as Nardia hyalina (Lyell) Lindb. by Jensen (1901: 134) from three localities on the Faeroes. The collections from Streymoy, Vestmanna (male) and Eysturoy, Gjógv were referred to J. paroica by Damsholt (2002a: 229, pl. 82; cf. also Váňa 1974), based on paroecious sexuality and large cells with large bulging trigones. Recent collections of J. paroica were observed to have 2–8(–15) and 4–14(–18) oil-bodies per cell.

Jubula hutchinsiae (Hook.) Dumort. This species was reported from the Faeroes by Guerke (1978), based on a collection made by H. G. Simmons in 1895 (in herb. S). A Simmons collection in herb. S from Streymoy, Kaldbaksbotnur, 18 July 1895, was identified as *Frullania tamarisci* by T. Hallingbäck in 2015. Jensen (1901) named an apparent duplicate in C *Frullania jackii*.

Lophozia atlantica (Kaal.) Müll.Frib. This species was reported by Jensen (1901: 133) from Eysturoy, Fuglafjørður, 220 m, 19 May 1896, leg. C. Jensen , and was later redetermined (Jensen 1915: 116) as a small, reduced modification of *L. floerkei* (F. Weber & D. Mohr) Schiffn., partly with two-lobed leaves and small underleaves (specimen not seen). A second unpublished collection labeled *Jungermannia atlantica* Kaal. from Eysturoy, Breiðaskarð, 8 July 1896, leg. C. Jensen (in C) has shoots with 2–3 lobed leaves divided 0.2–0.4 of the length and ventral appendages 2–3 cells long; it belongs to *L. kunzeana* (Huebener) A.Evans.

Marsupella sparsifolia (Lindb.) Dumort. Jensen (1901: 136) identified this species from Sandoy, Tindur, at the summit; this material was later redetermined (Jensen 1915: 76) as *M. sprucei*.

Scapania curta (Mart.) Dumort. Jensen (1901: 129) cited two Faeroese specimens (in C) of Martinellia curta (Mart.) Lindb. that he collected in 1896, one on Mykines (Muggenæs), and one on Suðuroy, at Øravik (Ørdevik). These specimens were redetermined by Buch as S. scandica (Arnell & H.Buch) Macvicar and published as new to the Faeroes (Buch 1928: 77). I consider specimens in C collected by Jensen named M. rosacea (Corda) Lindb. from, Sandoy, Todnes, etc., to be S. scandica, as is a Jensen specimen of M. curta var. geniculáta (C.Massal.) Müll.Frib. from Streymoy, Tórshavn, from an open field (in C). These specimens were referred to S. irrigua by both Jensen (1923: 542) and Buch (1928: 79). Recent collections referable to S. scandica (in C) were found to be a mix of plants with 2-6 oil-bodies per cell and plants with 2-15 oil-bodies per cell. In Hallingbäck & Damsholt 16-061 the plants have dentate leaves with gemmae (S. scandica fo. argutedentata (H.Buch) R.M.Schust., or perhaps S. lingulata). Hallingbäck & Damsholt 16-081 has 2–9 oil-bodies per cell and an almost entire perianth mouth, with only a few scattered one-celled teeth.

Acknowledgements – I am greatly indebted to Tomas Hallingbäck, SLU, Uppsala, Sweden, especially because he took part in three short summer excursions to the Faeroes, during which he discovered some species new to the Isles, secondly because he found and corrected liverwort collections from the Faeroes in S, thirdly for having reworked the database of the liverwort collections stored in C, and finally for having used the data to produce distribution maps. I am also grateful to Justin Wynns (C) for making helpful changes to the manuscript.

References

- Andrews, A. L. 1915. *Calypogeia arguta* from the Faroe Islands. - Bryologist 18: 94–95.
- Arnell, S. W. 1956. Illustrated moss flora of Fennoscandia. I. Hepaticae. – C. W. K. Gleerup, Sweden.
- Averis, A. B. G and Averis, A. M. 1991. Acrobolbus wilsonii and Anoectangium wartburgii, new to the Faroe Islands. – J. Bryol. 16: 641–642.
- Bischler, H. 1957. Révision des espèces suisses de Calypogeja. – Candollea 16: 9–76.
- Boesen, D. F. , Lewinsky, J. and Rasmussen, L. 1975. A check-list of the bryophytes of the Faroes. Lindbergia 3: 69–78.
- Buch, H. 1928. Die Scapanien Nordeuropas and Sibiriens. 2 Systematischer Teil. – Soc. Sci. Fenn. Comm. Biol. 3: 1–177.
- Buczkowska, K., Sawicki, J., Szczecińska, M. et al. 2012. Allopolyploid speciation of *Calypogeia sphagnicola* (Jungermanniopsida, Calypogeiaceae) based on isozyme and DNA markers. – Plant Syst. Evol. 298: 549–560.
- Damsholt, K. 2002a. Illustrated flora of Nordic liverworts and hornworts. Nordic Bryological Society.

20

- Damsholt, K. 2002b. The Nordic Bryological Society's annual meeting and excursion 2000. – Lindbergia 27: 141–143.
- Damsholt, K. 2013. The liverworts of Greenland. Nordic Bryological Society.
- Douin, C. 1920. La famille des Céphaloziellacées. Mém. Soc. Bot. France 29: 1–90.
- Ellis, L. T., Aleffi, M., Alegro, A. et al. 2016. New national and regional bryophyte records, 48. – J. Bryol. 38: 235–259.
- Godfrey, J. L. D. 1977. The Hepaticae and Anthocerotae of southwestern British Columbia. – PhD thesis, Univ. of British Columbia.
- Grolle, R. and So, M. L. 2003. *Riccia fruticulosa* O.F.Müll. 1782 and blue *Metzgeria* (Marchantiophytina) in Europe. – Bot. J. Linn. Soc. 142: 229–235.
- Grolle, R. and Meister, K. 2004. The liverworts in Baltic and Bitterfeld amber. Weissdorn-Verlag.
- Guerke, W. R. 1978. A monograph of the genus *Jubula* Dumortier. – Bryophytorum Bibliotheca 17: 1–114.
- Hong, W. S. 1980. The genus *Scapania* in western North America II. Taxonomic treatment. – Bryologist 83: 40–59.
- Jensen, C. E. O. 1901. Bryophyta. In: Warming, E. (ed.), The botany of the Færöes based upon Danish investigations, part I: 120–197. – Det Nordiske Forlag.
- Jensen, C. E. O. 1915. Danmarks mosser I: Hepaticales, Anthocerotales og Sphagnales.– Gyldendalske boghandel, Nordisk Forlag.
- Jensen, C. E. O. 1923. Danmarks mosser II: Andreaeales og Bryales. – Gyldendalske boghandel, Nordisk Forlag.
- Jóhannsson, B. 1999. Íslenskir mosar. Hornmosar og 14 ættir soppmosa. – Fjölrit Náttúrufræðistofnunar 38: 1–110.
- Jørgensen, E. 1896. Ueber die Blüthen der Jungermania orcadensis Hook. – Bergens Mus. Aarbog 1894-95, 18.
- Jørgensen, E. 1902. Ueber das Perianthium der *Jungermania orcadensis* Hook. – Bergens Mus. Aarbog 1901, 4.

- Lewinsky, J. and Jóhansen, J. 1987. The vegetation and bryophyte flora of the Faroe Islands. – XIV Int. Bot. Congr. Guide to Excursion no. 33.
- Macvicar, S. 1926. The student's handbook of British hepatics, 2nd edn. V. V. Sumfield.
- Müller, K. 1905–1916. Die Lebermoose. In: Rabenhorst, L. (ed.), Kryptogamenflora von Deutschland, Oesterreich und der Schweiz, 2 nd edn, vol. 6, part 1. – E. Kummer.
- Müller, K. 1947. Studien zur Aufklärung der europäischen Arten der Lebermoosgattung *Calypogeia*. – Svensk Bot. Tidskr. 4: 411–430.
- Müller, K. 1951–1958. Die Lebermoose Europas. In: Rabenhorst, L. (ed.), Kryptogamenflora von Deutschland, Oesterreich und der Schweiz, 3rd edn, 3, vol. 6, part 1. – Geest & Portig.
- Ostenfeld, C. H. 1906. Plantevæksten på Færøerne. Gyldendalske boghandel, Nordisk Forlag.
- Paton, J. A. 1999. The liverwort flora of the British Isles. Harley Books.
- Rasmussen, J. 1990. The origin of the Faeroe Islands. – Miljøministeriet and Danmarks Geologiske Undersøgelse.
- Schofield, W. 2002. Fieldguide to liverwort genera of Pacific North America. – Univ. of Washington Press.
- Schuster, R. M. 1983. Phytogeography of the Bryophyta. In: Schuster, R. M. (ed.), New manual of bryology, vol. 1. Hattori Bot. Lab., pp. 463–626.
- Schuster, R. M. 1988. The Hepaticae of south Greenland. Nova Hedwigia, Beih. 92: 1–225.
- Váňa, J. 1974. Studien über die Jungermannioideae (Hepaticae). 6. Jungermannia subg. Solenostoma: Europäische und nordamerikanische Arten. – Folia Geobot. Phytotax. 9: 369–423.
- Warnstorf, C. 1906. Kryptogamenflora der Mark Brandenburg und angrenzender Gebeite, vol. 2. Laubmoose. – Gebrüder Borntraeger.

Appendix 1

Liverworts found on the Faeroe Isles

- 1. Acrobolbus wilsonii Nees in Gottsche
- 2. Anastrepta orcadensis (Hook.) Schiffn.
- 3. Anastrophyllum donnianum (Hook.) Steph.
- 4. Aneura pinguis (L.) Dumort.
- 5. Anthelia julacea (L.) Dumort.
- 6. Anthelia juratzkana (Limpr.) Trevis.
- 7. Aphanolejeunea microscopica (Taylor) A.Evans
- 8. Bazzania tricrenata (Wahlenb.) Lindb. in Broth.
- 9. Blasia pusilla L.
- 10. Blepharostoma trichophyllum (L.) Dumort.
- 11. Calypogeia arguta Nees & Mont. in Nees
- 12. Calypogeia azurea Stotler & Crotz
- 13. Calypogeia fissa (L.) Raddi,
- 14. Calypogeia fissa var. paludosa (Warnst.) n. comb.
- 15. Calypogeia muelleriana (Schiffn.) Müll.Frib.
- 16. Cephalozia bicuspidata (L.) Dumort.
- 17. Cephalozia pleniceps (Austin) Lindb.
- 18. Cephaloziella divaricata (Sm.) Schiffn.
- 19. Cephaloziella hampeana (Nees) Schiffn.
- 20. Cephaloziella rubella (Nees) Warnst.
- 21. *Cephaloziella spinigera* (Lindb.) Warnst. fo. *striatula* (C.E.O.Jensen) Damsh.
- 22. Cephaloziella varians (Gottsche) Steph. (earlier known as C. hampeana var. amphigastriata Douin)
- 23. Chiloscyphus coadunatus (Sw.) J.J.Engel &
- R.M.Schust. 24. *Chiloscyphus pallescens* (Ehrh. ex Hoffm.)
- Dumort.
- 25. Chiloscyphus polyanthos (L.) Corda in Opiz
- 26. Cololejeunea calcarea (Libert) Schiffn.
- 27. Conocephalum salebrosum Szweyk., Buczk. & Odrzyk.
- 28. Diplophyllum albicans (L.) Dumort.
- 29. Douinia ovata (Dicks.) H.Buch
- 30. *Eremonotus myriocarpus* (Carrington) Lindb. & Kaal. in Pearson
- 31. *Frullania fragilifolia* (Taylor) Gottsche, Lindenb. & Nees
- 32. Frullania tamarisci (L.) Dumort.
- 33. Frullania teneriffae (F.Weber) Nees
- 34. Gymnocolea inflata (Huds.) Dumort.
- 35. Gymnomitrion apiculatum (Schiffn.) Müll.Frib.
- 36. *Gymnomitrion concinnatum* (Lightf.) Corda in Opiz
- 37. Gymnomitrion corallioides Nees
- 38. Gymnomitrion obtusum Lindb.
- 39. Haplomitrium hookeri (Sm.) Nees
- 40. Harpalejeunea molleri (Steph.) Grolle
- 41. Herbertus stramineus (Dumort.) Trevis.
- 42. *Hygrobiella laxifolia* (Hook.) Spruce
- 43. Jungermannia borealis Damsh. & Váňa
- 44. *Jungermannia exsertifolia* Steph. ssp. *cordifolia* (Dumort.) Váňa
- 45. Jungermannia gracillima Sm. in Sowerby
- 46. Jungermannia lanceolata L. emend. Grolle
- 47. Jungermannia obovata Nees ssp. obovata
- 48. Jungermannia obovata Nees ssp. minor
- (Carrington) Damsh.

Downloaded From: https://bioone.org/journals/Lindbergia on 03 May 2024

22

Terms of Use: https://bioone.org/terms-of-use

- 49. Jungermannia paroica (Schiffn.) Grolle
- 50. Jungermannia pumila With.
- 51. Jungermannia sphaerocarpa Hook.
- 52. Kurzia pauciflora (Dicks.) Grolle
- 53. Lejeunea cavifolia (Ehrh.) Lindb.
- 54. *Lejeunea ?lamacerina* (Steph.) Schiffn. (poor collections, probably all *L. cavifolia*)
- 55. Lejeunea patens Lindb.
- 56. Lophozia alpestris (Schleich. ex F.Weber) A.Evans
- 57. Lophozia bantriensis (Hook.) Steph.
- 58. Lophozia barbata (Schmidel ex Hoffm.) Dumort.
- 59. Lophozia debiliformis R.M.Schust. & Damsh.
- 60. Lophozia excisa (Dicks.) Dumort.
- 61. Lophozia floerkei (F.Weber & D.Mohr) Schiffn.
- 62. Lophozia hatcheri (A.Evans) Steph.
- 63. *Lophozia heterocolpos* (Thed. ex C.Hartm.) M.Howe
- 64. Lophozia incisa (Schrad.) Dumort.
- 65. Lophozia kunzeana (Huebener) A.Evans
- 66. Lophozia lycopodioides (Wallr.) Cogn.
- 67. Lophozia obtusa (Lindb.) A.Evans
- 68. Lophozia rubescens R.M.Schust. & Damsh.
- 69. Lophozia sudetica (Nees in Huebener) Grolle
- 70. Lophozia ventricosa (Dicks.) Dumort.
- 71. Lophozia wenzelii (Steph.) Nees
- 72. Lunularia cruciata (L.) Dumort. ex Lindb.
- 73. Marchantia alpestris (Nees) Burgeff
- 74. Marchantia latifolia Gray
- 75. Marchantia polymorpha L.
- 76. Marsupella adusta (Nees emend. Limpr.) Spruce
- 77. Marsupella brevissima (Dumort.) Grolle
- 78. Marsupella emarginata (Ehrh.) Dumort.
- 79. Marsupella funckii (F.Weber & D.Mohr) Dumort.
- 80. Marsupella spiniloba R.M.Schust. & Damsh.
- 81. Marsupella sprucei (Limpr.) Bernet.
- 82. Mastigophora woodsii (Hook.) Nees
- 83. Metzgeria conjugata Lindb.
- 84. *Metzgeria violacea* (Ach. in F.Weber & D.Mohr) Dumort. (earlier known as *M. fruticulosa* (O.F.Müll.) A.Evans).
- 85. Metzgeria furcata (L.) Dumort.
- 86. Metzgeria leptoneura Spruce
- 87. Moerchia blyttii (Moerch) Brockm.
- 88. Moerchia hibernica (Hook.) Gottsche
- 89. Mylia anomala (Hook.) Gray
- 90. Mylia taylorii (Hook.) Gray
- 91. Nardia geoscyphus (De Not.) Lindb.
- 92. Nardia scalaris Gray
- 93. Odontoschisma elongatum (Lindb.) A.Evans

98. Plagiochila asplenioides (L. emend. Taylor)

Dumort. ssp. porelloides (Torrey ex Nees) Kaal.

94. Odontoschisma sphagni (Dicks.) Dumort.

99. Plagiochila carringtonii (Balf.) Grolle

101. Plagiochila spinulosa (Dicks.) Dumort.

102. Pleurocladula albescens (Hook.) Grolle

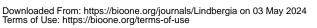
- 95. Pellia endiviifolia (Dicks.) Dumort.
- 96. *Pellia epiphylla* (L.) Corda 97. *Pellia neesiana* (Gottsche) Limpr.

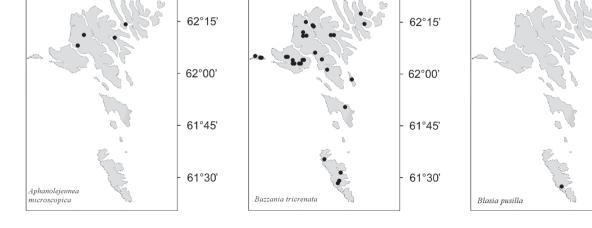
100. Plagiochila punctata Taylor

103. Pleurozia purpurea Lindb.

- 104. Porella cordaeana (Huebener) Moore
- 105. Porella obtusata (Taylor) Trevis.
- 106. Porella platyphylla (L.) Pfeiff.
- 107. Preissia quadrata (Scop.) Nees ssp. quadrata
- 108. *Preissia quadrata* (Scop.) Nees ssp. *hyperborea* R.M.Schust.
- 109. Ptilidium ciliare (L.) Hampe
- 110. *Radula aquilegia* (Hook.f. & Taylor) Gottsche, Lindenb. & Nees
- 111. *Radula complanata* (L.) Dumort. ssp. *complanata*
- 112. Radula complanata (L.)Dumort. ssp. lindenbergiana (Gottsche ex C.Hartm.) R.M.Schust.
- 113. Riccardia chamedryfolia (With.) Grolle
- 114. Riccardia incurvata Lindb.
- 115. *Riccardia latifrons* (Lindb.) Lindb. ssp. *arctica* R.M.Schust. & Damsh.
- 116. Riccardia latifrons (Lindb.) Lindb ssp. latifrons
- 117. Riccardia multifida (L.) Gray

- 118. Riccia beyrichiana Hampe ex Lehm.
- 119. Saccogyna viticulosa (L.) Dumort.
- 120. Scapania aspera M.Bernet & Bernet
- 121. Scapania calcicola (Arnell & J.Perss.) Ingham
- 122. Scapania gracilis Lindb.
- 123. Scapania irrigua (Nees) Gottsche, Lindenb. & Nees
- 124. Scapania lingulata H.Buch
- 125. Scapania ornithopodioides (With.) Waddell
- 126. Scapania paludosa (Müll.Frib.) Müll.Frib.
- 127. Scapania scandica (Arnell & H.Buch) Macvicar
- 128. Scapania subalpina (Nees ex Lindenb.) Dumort.
- 129. Scapania uliginosa (Sw. ex Lindenb.) Dumort.
- 130. Scapania undulata (L.) Dumort.
- 131. Sphenolobopsis pearsonii (Spruce) R.M.Schust.
- 132. Tritomaria exsectiformis (Breidl.) Loeske
- 133. Tritomaria quinquedentata (Huds.) H.Buch ssp. quinquedentata
- 134. *Tritomaria quinquedentata* (Huds.) H.Buch ssp. *turgida* (Lindb.) Damsh.

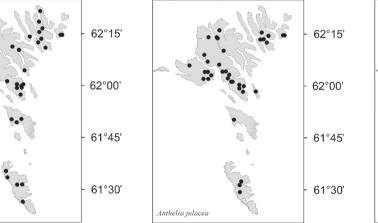




7°00'

6°30'

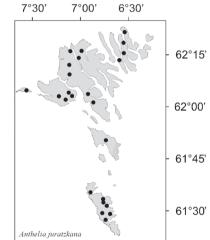
7°30'



7°30'

7°00'

6°30'



7°30'

7°00'

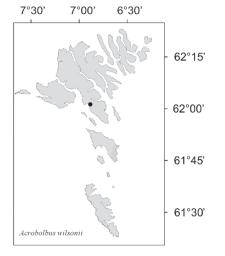
6°30'

62°15'

62°00'

61°45'

61°30'



7°30'

Aneura pinguis

7°30'

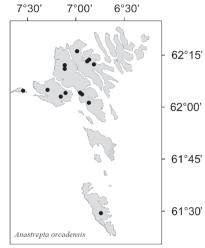
24

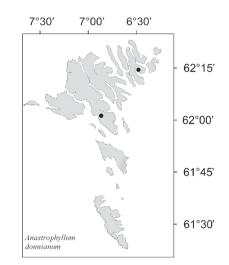
7°00'

6°30'

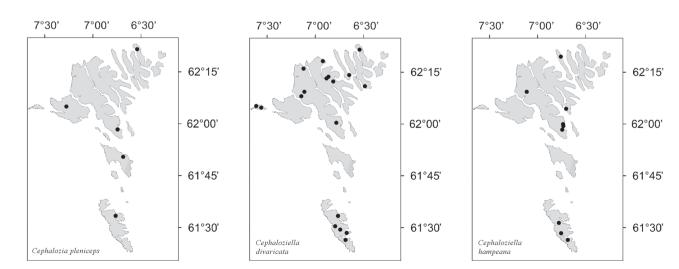
7°00'

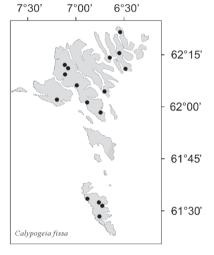
6°30'

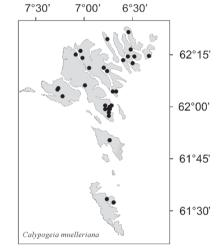


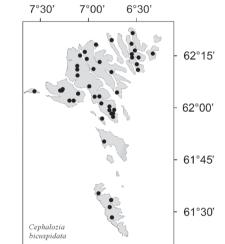


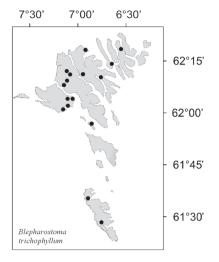


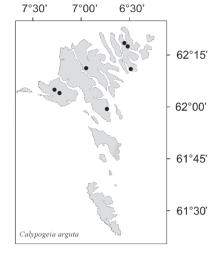


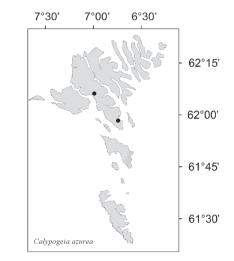






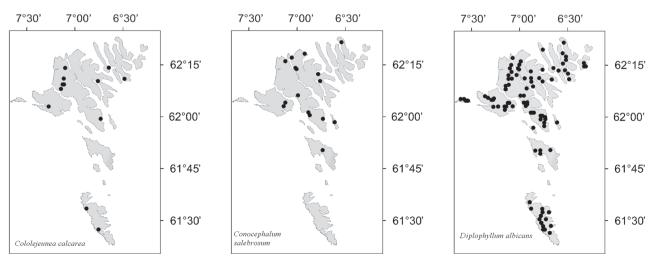


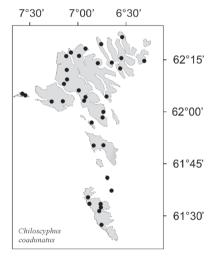


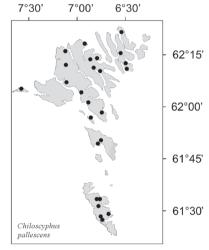


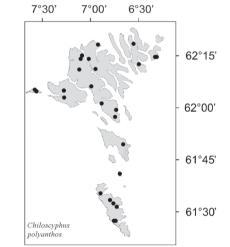


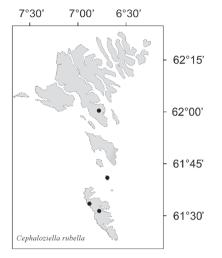


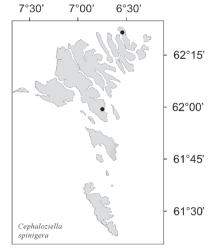


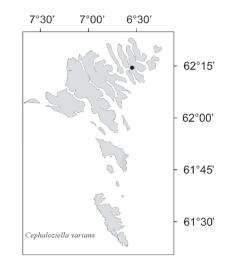


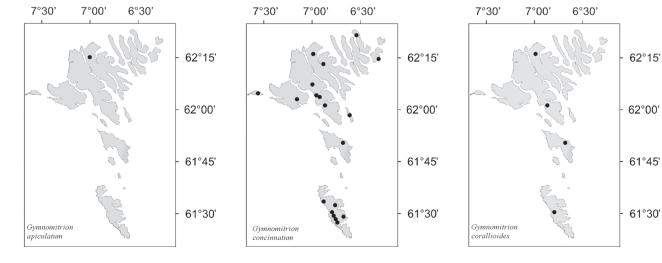


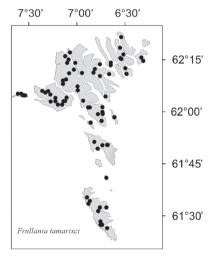


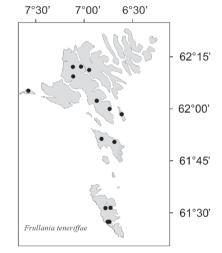


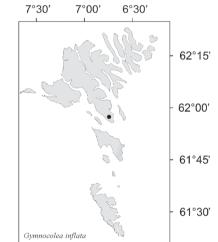


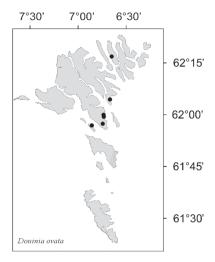


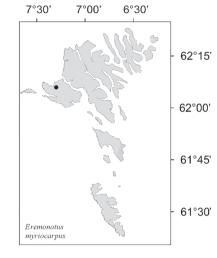


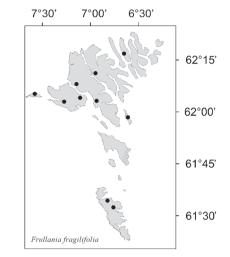







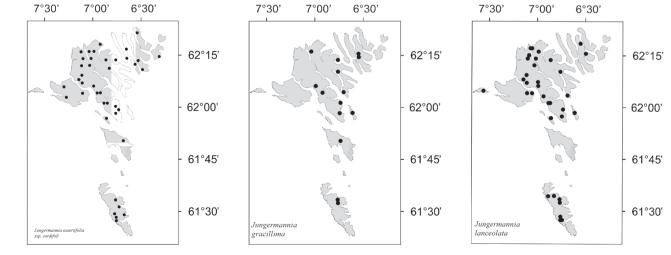


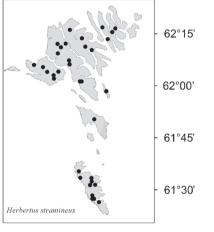






28

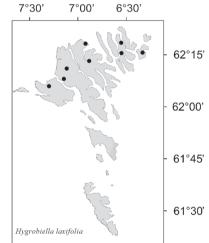


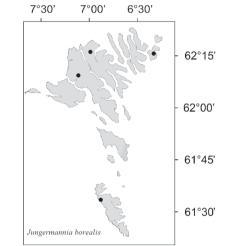


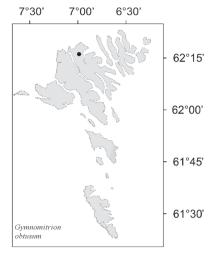
6°30'

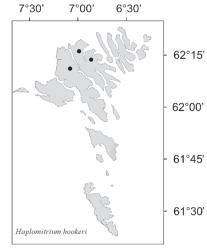
7°30'

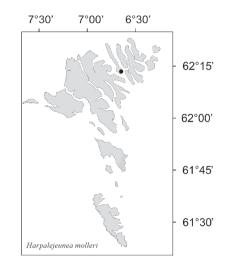
7°00'



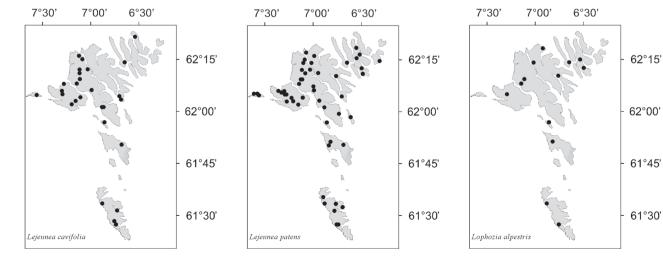


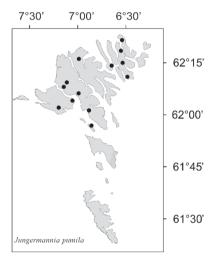


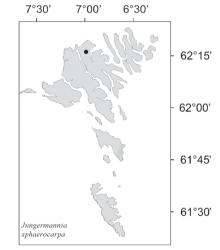


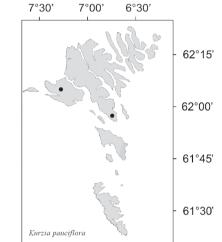


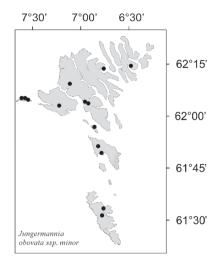


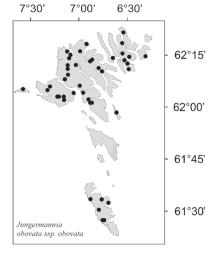


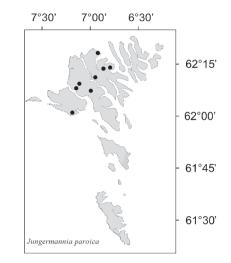






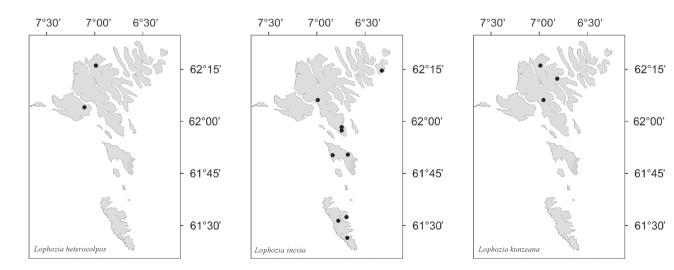


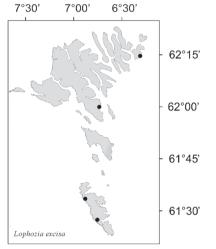


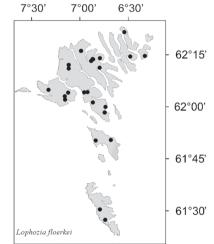


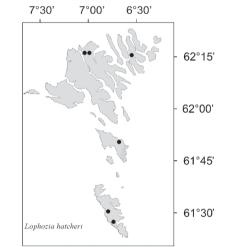


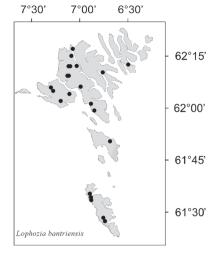


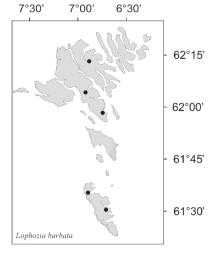


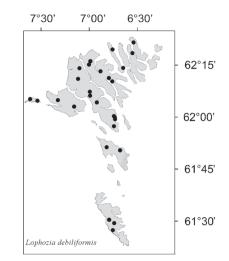


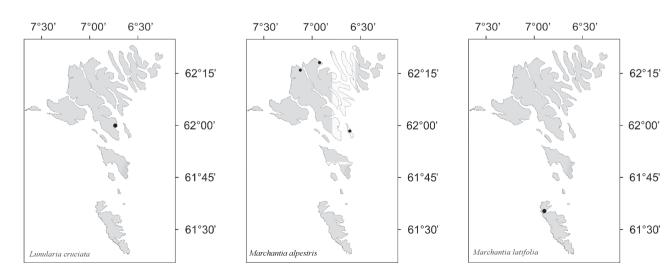


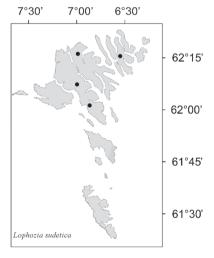


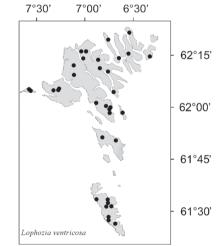


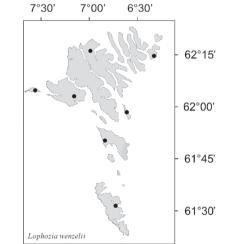


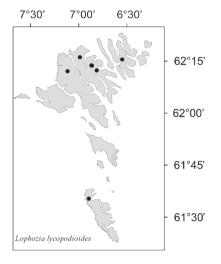


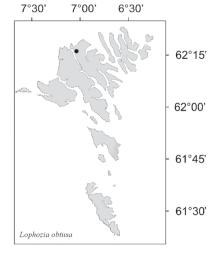


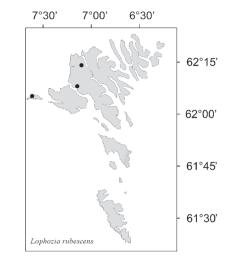


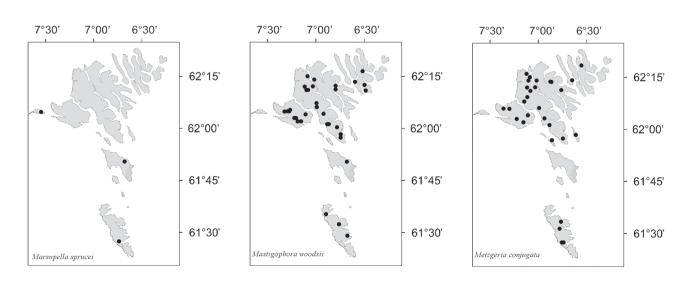





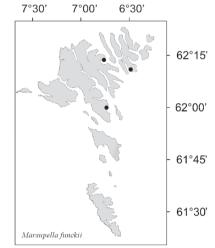


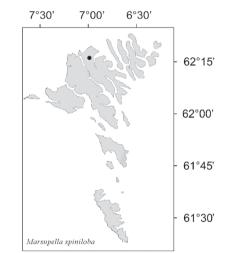


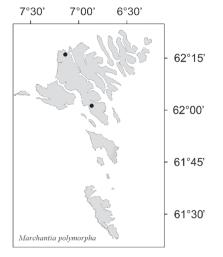


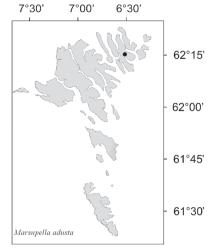


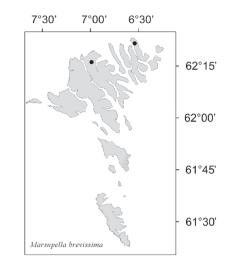






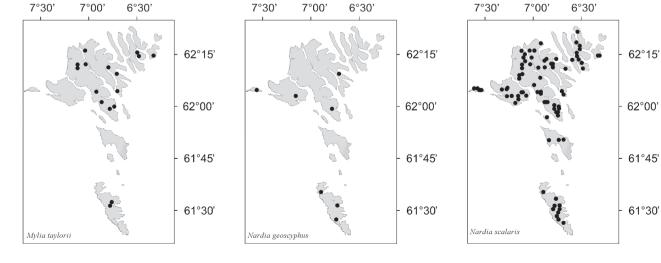


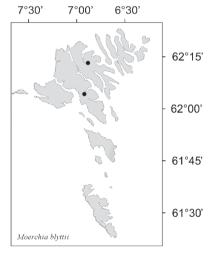


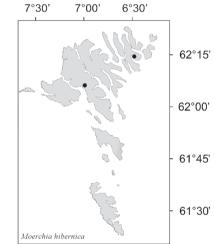


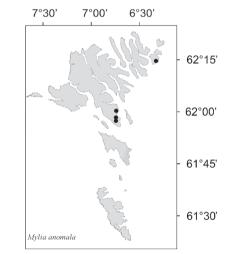
32

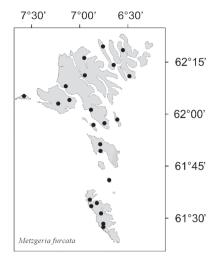


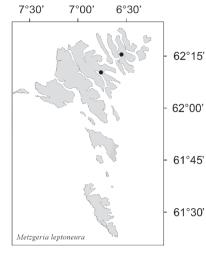


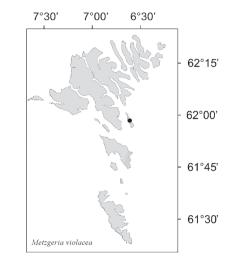




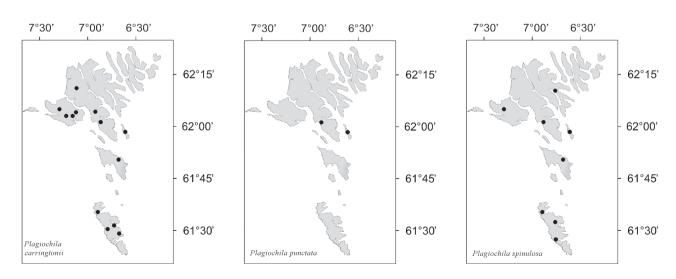


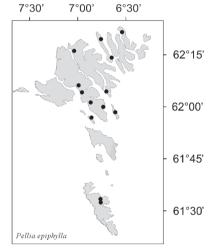


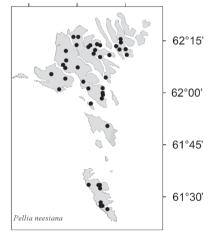








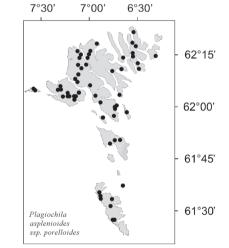


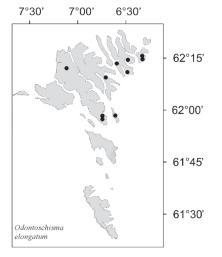


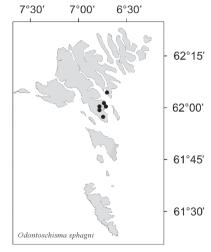
6°30'

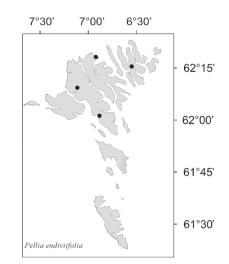
7°00'

7°30'

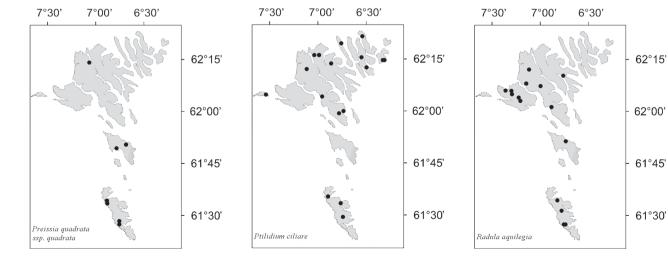


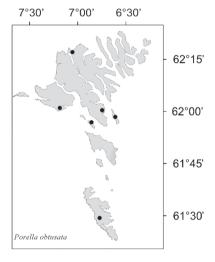


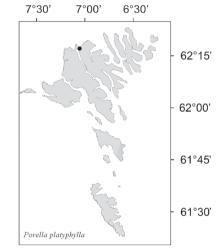


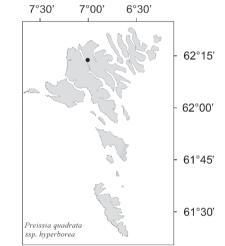


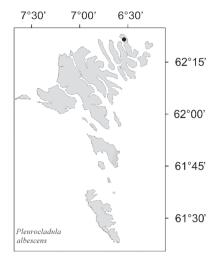


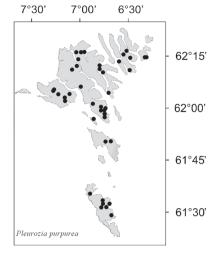


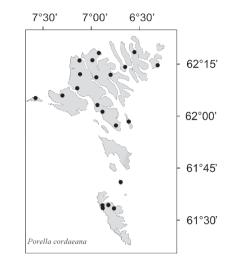


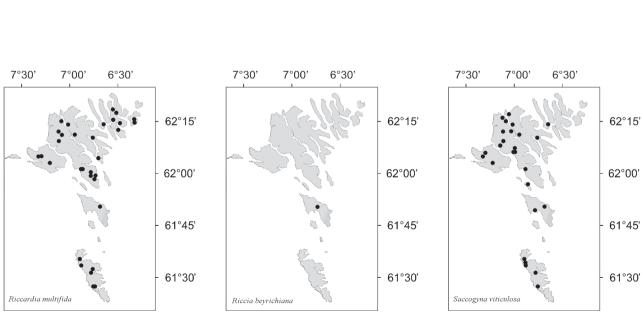


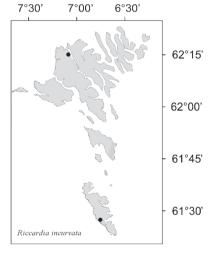


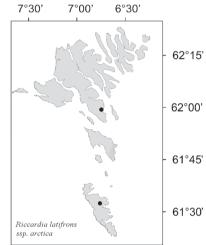


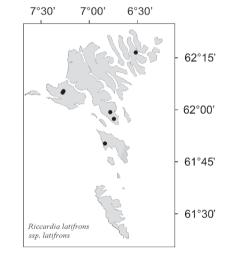






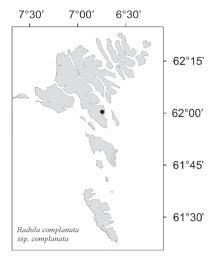


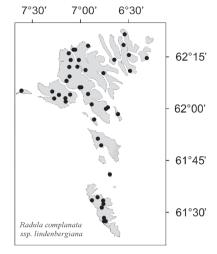


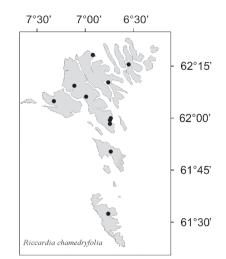


62°15'

61°30'







Downloaded From: https://bioone.org/journals/Lindbergia on 03 May 2024 Terms of Use: https://bioone.org/terms-of-use



