

# **Trees for Canterbury**

# Te Waonui o Tane Ki Waitaha

A project of the Green Effect Trust

The 'whats good now' List

All plants shown are subject to availability at time of ordering. This is our retail price list. For bulk purchases please ask for a quote. TC = recycled 1L milk carton. LBP = 10cm pot. Pb3/5 will be either PB3 or PB5. These may also be in hard pots. PB12/18 will also mean either PB12 or PB18. We also stock a wide range of natives that we do not grow ourselves. These do not on this list. Examples do appear at the bottom of this list. Please ask staff for more information. Prices include GST

We are at 42 Charlesworth St, Ferrymead Christchurch. Ph/Fax 03 9821028. Email: info@treesforcanterbury.org.nz

Groundcovers



Plant Name




|  | _               |                     |                                       | _                          |   |
|--|-----------------|---------------------|---------------------------------------|----------------------------|---|
| Acaena buchananii                          |                 |                     | PB3                                   | \$10.00                    |   |
| Densely matted creeping plant Forms p      | patches up to   | 50cm or more Pr     | efers light shade and                 | not too dry                |   |
| Acaena inermis "purpurea"                  |                 |                     | PB3                                   | \$10.00                    |   |
| Sun or shade. Purplish flowers dec to fe   | eb. Effective   | purple foliage Ide  | eal for <mark>ro</mark> ck garden     |                            |   |
| Acaena microphylla                         | 1               |                     | PB3                                   | \$10.00                    |   |
| Full sun.Effective red & green foliage. I  | deal for rock   | garden flowers de   | ec to f <mark>eb</mark>               |                            |   |
| Anaphalioides bellidioides                 | ]               |                     | PB3                                   | \$10.00                    | Canterbury sourced  |
| Sun or semi-shade, dry or moist. White     | papery flow     | ers oct to feb. Ide | al for rock garden. Fr                | rost hardy                 |   |
| Coprosma "Mangitangi"                      | 1               |                     | PB3                                   | \$10.00                    |   |
| A small divaricating shrub growing to 7    | /5 cm high. Th  | ne yellowish bran   | chlets are offset by th               | ne small light green leave | s. Plants stay in tight mounds and small look rather like hedgehog. Will grow   |
| in a range of conditions but doesn't sta   | and heavy fro   | sts. Best in shady  | conditions.                           |                            |   |
| Coprosma acerosa                           | ТС              | \$4.50              |                                       |                            |   |
| Groundcover. Sun or semi-shade, dry o      | or moist Whit   | e or blue fruit ma  | r to a <mark>pr.</mark> Attracts birc | ds. Coastal tolerant       |   |
| Coprosma acerosa LCP                       | тс              | \$4.50              |                                       |                            | Canterbury sourced  |
| Groundcover. Sun or semi-shade, dry o      | or moist. Whit  | te or blue fruit ma | ar to a <mark>pr.</mark> Attracts bir | ds. Coastal tolerant. Loca | l v <mark>ariant.</mark>  |
| Coprosma 'Dark Spire'                      |                 |                     | PB3                                   | \$10.00                    |   |
| An attractive narrow growing shrub to      | 1-1.5m high.    | Best grown in a s   | unny <mark>site</mark> . Hardy.       |                            |   |
| Coprosma 'Flat Freddy'                     |                 |                     | PB3                                   | \$10.00                    |   |
| Very low growing groundcover, hardy t      | to some foot    | traffic. Bronze bro | own c <mark>olo</mark> ur. 8cmx1m     | 1.                         |   |
| Coprosma 'Hawera'                          |                 |                     | PB5                                   | \$10.00                    |   |
| A mat forming coprosma with small na       | rrow olive-gr   | een leaves. Natur   | ally occuring on clifto               | ops near Hawera. Toleran   | it of cold and wind, great coastal plant.                                       |
| Coprosma kirkii                            | TC              | \$4.50              |                                       |                            |   |
| Sun or semi-shade, dry or moist Coasta     | al tolerant Fo  | rms trailing mats   | Flowers form in clust                 | ers.A vigorous and extren  | nely hardy groundcover. Suitable for large areas ands erosion control.          |
| Coprosma Red Rocks                         | 1               | -                   | PB5                                   | \$10.00                    |   |
| A very hardy shrub with interesting rec    | d-brown folia   | ge. Forms a cushi   | on like shape. 1m                     |                            |   |
| Euphorbia glauca                           |                 |                     | PB3                                   | \$10.00                    | Canterbury sourced  |
| It has a creeping rhizome so in the gar    | den it is best  | contained in a po   | t. The foliage is very                | attractive and the flower  | s are small red/purple. It grows to 45cm tall. If planted in the garden a       |
| sunny, well drained site is best as it nat | turally grows   | in coastal rocky a  | reas.                                 | _                          |   |
| Fushsia procumbens                         |                 |                     | PB3                                   | \$10.00                    |   |
| Beautiful groundcover, ideal in the gar    | rden and can    | be used for trailir | ng over low walls. It i               | is frost tender and does b | pest in a sheltered semi-shaded site with adequate moisture in a well drained   |
| soil. Flowers are yellow/orange and pu     | irple mix, in C | october through Ja  | anuary.                               | -                          |   |
| Geranium brevicaule                        |                 |                     | PB3                                   | \$10.00                    |   |
|  | y 25cm wide.    | It forms a neat g   | green ball shape and                  | has white flowers. This p  | plants is ideal for rock gardens or small pots. It will handle dry/well drained |
| sunny and exposed sites. Frost hardy.      | 1               |                     |                                       | 1                          |   |
| Geranium brevicaule "purpureum"            |                 |                     | PB3                                   | \$10.00                    |   |
| Suits the same conditions as the green     | form but has    | a purple/bronze     |                                       | 1                          |   |
| Gunnera dentata                            |                 |                     | PB3                                   | \$10.00                    |   |

This plant is a mat forming and creeping plant. It grows naturally along subalpine streamsides and in other damp places throughout NZ. It is frost hardy (although some damage may occur) and prefers sun-shade in a moist site.

| Gunnera prorepens                          |                 |   | PB3                            | \$10.00                     |   |
|--|-----------------|---|--------------------------------|-----------------------------|---|
| This is normally November to March. I      | t prefers a m   | oist soil in sun or semi-sl             | nade.                          |                             |   |
| Leptinella "Platts Black"                  |                 |   | PB3                            | \$10.00                     |   |
| A vigorous creeping plant which is grea    | It as a lawn r  | eplacement. It does bes                 | <mark>t i</mark> n full sun wi | th adequate moisture. It l  | has green to charcoal foliage.  |
| Leptinella calcarea                        |                 |   | PB3                            | \$10.00                     |   |
| Forms a light green carpet. It can take    | coastal conc    | litions, and is very hardy              | . It has small                 | yellow flowers. Best suited | d to full sun in a dryer well drained site.                                   |
| Leptinella dioica                          |                 |   | PB3                            | \$10.00                     |   |
| A mat forming groundcover that is quid     | k growing a     | nd can be invasive. It ma               | kes a great lav                | wn replacement. It has yel  | llow/green leaves and a non descript flower.                                  |
| Leptinella minor                           |                 |   | PB3                            | \$10.00                     |   |
| A groundcover that suits sun or semi-s     | hade, moist.    | White flowers. Can be in                | vasive. Full su                | n gives brown foliage       |   |
| Leptinella nana                            |                 |   | PB3                            | \$10.00                     | Canterbury sourced  |
| A groundcover that suits shade or sem      | i-shade, mois   | st. White flowers.                      |                                |                             |   |
| Leptinella rotundifolia                    |                 |   | PB3                            | \$10.00                     |   |
| An endangered groundcover found nat        | urally on coa   | astal cliffs. Very hardy in             | semi-shade/s                   | haded, exposed sites but r  | equires moisture.   |
| Leptinella squalida ssp.                   |                 |   | PB3                            | \$10.00                     |   |
| A groundcover that suits semi-shade o      | r shade, mois   | st, Can be invasive                     |                                |                             |   |
| Linum monogynum                            |                 |   | PB3                            | \$10.00                     |   |
| This is called true NZ flax as the word li | num is Latin    | for flax. It grows natura               | lly in coastal c               | onditions and has masses o  | of white flowers from October - February. It grows to 60cm in the right       |
| site, which is a well drained, exposed p   | osition in ful  | l sun or semi shade.                    |                                |                             |   |
| Jovellana Sinclairii                       |                 |   | PB3                            | \$10.00                     |   |
|  |                 |   | frost sensitive                | so placement is important   | and it does not like full sun or dry areas. It has masses of white flowers    |
| spotted with purple on long slender sta    | alks from Oct   | tober to February.                      |                                | I                           |   |
| Muehlenbeckia axillaris                    |                 |   | PB3                            | \$10.00                     |   |
|  | and small da    | rk leaves. Masses of smal               | I creamy flow                  | ers followed by small opaq  | ue fruit. Grows in full sun, and very hardy. Tolerant of dry conditions. H15c |
| W1m  | 1               |   |                                | 1 ••••                      |   |
| Muehlenbeckia complexa                     |                 |   | PB3                            | \$10.00                     | Canterbury sourced  |
| A sprawling coastal shrub that grows in    | nto a tangled   | mass of brown wiry ster                 |                                |                             | nd tough plant.   |
| Myosotidium hortensia                      |                 |   | PB3                            | \$10.00                     |   |
|  |                 |   |                                |                             | clusters 15cm wide and range from pale to dark blue. This is a coastal plant  |
| in nature. It prefers a moist semi shade   | ed spot, will   | tolerate exposed site an                | -                              |                             |   |
| Pimelea prostrata                          | l .             | ( · · · · · · · · · · · · · · · · · · · | PB3                            | \$10.00                     |   |
|  |                 |   |                                | en to grey green foliage co | overed with white, scented flowers Oct through to Mar. Will grow in almost    |
| any well drained soil, when well establ    | ished it will s | tand fairly dry conditions              |                                | ¢10.00                      |   |
| Pratia angulata                            | mall roundo     | d leaves and small white                | PB3                            | \$10.00                     | pring. The flowers are then followed by reddish purple berries. A vigorous    |
| ground cover for a damp area in either     |                 |   | nowers appea                   |                             | ming. The nowers are then followed by reduisit purple berries. A vigorous     |
| Raoulia australis                          | LBP             | \$10.00                                 |                                |                             |   |
|  |                 | φ10.00                                  |                                |                             |   |

| This is a dense and compact ground co       | ver that will   | form firm mats of silvery                 | green foliage o              | of up to 1m or more acro    | oss. Yellow flowers are produced in abundance during Oct to Nov. Plant i  | n    |
|---|-----------------|---|------------------------------|-----------------------------|---|------|
| full sun in a gritty soil. Useful as a rock | garden plant    |   |                              |                             |   |      |
| Raoulia hectorii                            | LBP             | \$10.00                                   |                              |                             |   |      |
| Forms a hard bright silvery green moss      | ilike mat. Pre  | fers a well drained gritt <mark>y</mark>  | <mark>s</mark> oil and a sun | ny site.                    |   |      |
| Raoulia monroi                              | LBP             | \$10.00                                   |                              |                             |   |      |
| Sun or semi-shade, moist, well-drained      | l. Effective fo | liage. Ideal for rock gar <mark>de</mark> | n                            |                             |   |      |
| Raoulia subsericea                          | LBP             | \$10.00                                   |                              |                             |   |      |
| A mat forming groundcover that forms        | a compact n     | nat about 20-40cm wide.                   | Covered in sce               | ented white flowers duri    | ing November to January. Easily grown, prefers a sunny position in the ro | ock  |
| garden. Once established it will tolerat    | e quite dry c   | onditions.                                |                              | _                           |   |      |
| Rubus parvus                                |                 |   | PB3                          | \$10.00                     |   |      |
| open situation but will grow in almost      | any soil or sit | e. Very Hardy.                            |                              |                             |   |      |
| Rubus x barkeri                             |                 |   | PB3                          | \$10.00                     |   |      |
| A creeping plant that makes a good vig      | gorous groun    | dcover able to tolerate dr                | y conditions.                | The leaves are trifoliate v | with lance shaped leaflets and are a shiny green with bronze tonnings. It | is a |
| natural hybrid first found by Lake Brun     | ner.            |   |                              |                             |   |      |
| Scutellaria novae zelandiae                 |                 |   | PB3                          | \$10.00                     |   |      |
| Small semi-woody plant with erect bra       | nches growir    | ig to 30 cm tall. It flowers              | s December th                | rough to March. Plant in    | in a moist, well drained soil in a shady position.                        |      |
| Wahlenbergia pygmaea                        |                 |   | PB3                          | \$10.00                     |   |      |
| A low growing perenial 1-2 cm high, with    | ith white-blue  | e flowers Nov-Feb. Likes                  | a sunny site w               | ith adequate moisture a     | and good drainage.  |      |

### Astelia, Flaxes, and other grass like plants.



| Plant Name Grade Price | Grade Price | Grade Price | Canterbury sourced |
|------------------------|-------------|-------------|--------------------|

| Aciphylla aurea                           | ]                    |                         | PB3                                 | \$10.00                                  |   |
|---|----------------------|-------------------------|-------------------------------------|--|---|
| A very spectacular plant with dramatic    | foliage, excel       | lent in a rock garder   | n or pot. It has sp                 | ikey yellowish or golden f               | oliage and is at it's best grown in an open sunny position that is well drained |
| or dry. It flowers in December to Janu    | ary and grows        | to 1m high.             |                                     | _  |   |
| Aciphylla colensoi                        |                      |                         | PB3                                 | \$10.00                                  |   |
| Prefers moist / well-drained position. I  | -<br>lower stalk 2.  | 5 M tall is scented. I  | Blu <mark>ish</mark> coloured sv    | vord-like leaves Subalpin <mark>e</mark> | e - alpine plant  |
| Aciphylla dieffenbachii                   |                      |                         | PB3                                 | \$10.00                                  |   |
| Yellow flower 1 metre tall Sun or shade   | e, deep moist        | soil. Effective foliage | e. C <mark>oa</mark> stal tolerant  | t  |   |
| Aciphylla squarrosa                       |                      |                         | PB3                                 | \$10.00                                  | Canterbury sourced  |
| Prefers open situation and good draina    | age flower stal      | lk up to 2M, yellowis   | sh, scent. Bluish-g                 | rey sword-like leaves. Su                | palpine & coastal plant   |
| Aciphylla subflabellata                   | Ī                    |                         | PB3                                 | \$10.00                                  |   |
| Sun, deep moist soil .Yellowish flower    | nov to jan. Eff      | ective foliage, spike   | y. Found locally.                   |  |   |
| Arthropodium cirratum                     | 1                    |                         | PB3                                 | \$10.00                                  |   |
| Sun or shade, dry or moist, med frost.    | White flowers        | nov to dec Ideal for    | r underplanting.                    | 50cm tall and clump form                 | ing.  |
| Arthropodium cirratum Matapouri           | 1                    |                         | [······                             |  |   |
| Вау                                       |                      |                         | PB3                                 | \$10.00                                  |   |
| -   |                      | nov to dec. Ideal fo    | r underplanting.                    | Similar to A. cirratum but               | the leaves tend to be slightly broader and much more erect. It seems to be      |
| hardier to frost. Ideal for under-plantin | ng trees.            |                         | _                                   |  |   |
| Astelia chathamica                        |                      |                         | PB5                                 | \$10.00                                  |   |
|   |                      |                         | -                                   | e noticible when grown in                | full sun. Growing -to 1.5m tall with a width of 1m +. The fruit is highly       |
| attractive for birds, and they appear Fo  | 1 1                  |                         |                                     | 1  |   |
| Astelia fragrans                          | TC                   | \$4.50                  | PB5                                 | \$10.00                                  | Canterbury sourced  |
|   |                      |                         | es it ideal for und                 | er-planting established tr               | ees. The fruit is highly attractive to birds and although inconspicuous are     |
| strongly honey scented and appear De      | cember - May<br>T    | •                       |                                     | <b>1</b> • · · • • •                     |   |
| Astelia nervosa                           |                      |                         | PB5                                 | \$10.00                                  |   |
| Sun or shade, moist or wet. Bright oran   | nge fruit mar t<br>7 | o may. Effective silv   |                                     | 1  |   |
| Astelia Rebel                             | 1                    |                         | PB5                                 | \$15.00                                  |   |
| Reddish bronze leaves which turn a ric    | h claret in win      | ter.Ideal for rockeri   |                                     | 1  |   |
| Celmisia mackaui                          |                      |                         | PB3                                 | \$10.00                                  | Canterbury sourced  |
|   |                      |                         | -                                   |  | In cooler climes it will grow in full sun. It forms clumps up-to about 45cm     |
| tall and has a white daisy flower Janua   | ry-February. I       | t prefers a moist bu    |                                     | 1  |   |
| Dianella nigra                            |                      |                         | PB3                                 | \$10.00                                  | Canterbury sourced  |
| -   | te flowers Nov       | -Dec, Pale blue-pur     |                                     |  | , sun-shade, well drained and exposed sites.                                    |
| Libertia cranwelliae                      |                      |                         | PB3                                 | \$10.00                                  |   |
| 60cm. Very simarlar to liberitia ixioide  | es but spreads       | through rhizomes.       | Ha <mark>rd</mark> y to sun or s    | emi shade. Will tolerate o               | drier sites but prefers a free draining site.                                   |
| Libertia ixioides                         |                      |                         | PB3                                 | \$10.00                                  | Canterbury sourced  |
| Clump forming to 50cm tall, white flow    | vers from Oct-       | Dec. Very hardy and     | l w <mark>ill g</mark> row in all c | onditions. It is an ideal p              | <mark>ot</mark> plant.  |
| Libertia peregrinans                      |                      |                         | PB3                                 | \$10.00                                  |   |

| A creeping plant. Very hardy to a variety of sites and w   | ill handle very dry, exposed sites in               | n full sun, semi-shade. It ha                | s white flowers from October to January. Best grown in an area where it     |
|--|---|--|---|
| can spread. The colour of the leaves can become bright     | t orange in the right conditions.                   |  |   |
| Phormium Black Rage  | PB5   | \$13.50                                      |   |
| A bold striking flax. The blue-black foliage makes a stur  | nning contrast again <mark>st g</mark> reen or silv | ver foliage. Hardy. 1.5 x 1 <mark>m.</mark>  |   |
| Phormium 'Dark Delight'                                    | PB5   | \$13.50                                      |   |
| Deep purplish bronze leaves becoming darker with age       | e. Great contrast plant <mark>along with l</mark>   | lighter leaf colours. Stand <mark>s v</mark> | vind and easily grown in any soil. Height 1m.                               |
| Phormium 'Elfin'   | PB5   | \$13.50                                      |   |
| A small growing native flax, with distinctive curled end   | s to its bronze leave <mark>s.</mark> Will grow i   | n any reasonable soil. Sm <mark>al</mark>    | l, compact growing, hardy. 40 x 40cm.                                       |
| Phormium 'Emerald Gem'                                     | PB5   | \$13.50                                      |   |
| Excellent bush clumping growth habit in an unusual em      | nerald green colour. <mark>Ha</mark> rdy and wi     | nd resistant. Not fussy as <mark>to</mark>   | soil. 60cm  |
| Phormium tenax TC  | \$4.50 PB5  | \$10.00                                      | Canterbury sourced  |
| A rigid upright flax from 1-3m high, which produces bro    | onzy red flowers on flower stalks u                 | up to 5 m high Nov to Jan. W                 | Vill tolerate a wide range of growing situations, from swamp land to normal |
| garden conditions. It is hardy to frosts, tolerant of coas | stal winds.   |  |   |
| Phormium Tom Thumb   | PB5   | \$13.50                                      |   |
| Smaller flax with bronze edges                             |   | _  |   |
| Phormium Wildwood  | PB5   | \$13.50                                      |   |
| Lush purple flax.  |   |  |   |

#### **Grasses and Rushes**




| Plant Name               | Grade | Price  | Grade | Price | Grade | Price | Canterbury sourced |
|--------------------------|-------|--------|-------|-------|-------|-------|--------------------|
|                          |       |        |       |       |       |       |                    |
| Austrofestuca littoralis | тс    | \$4.50 |       |       |       |       |                    |

| A grass that forms clumps upto 60cm                             | tall. Great coa  | astal plant that requires               | w <mark>ell drained si</mark> | tes.                                     |  |
|---|------------------|---|-------------------------------|--|--|
| Carex albula  | тс               | \$4.50                                  |                               |  |  |
| A tufted sedge 45cm tall, It has a pale                         | buff to white    | colouring. Quite attrac                 | tive plant great              | t for areas where you wan                | t a contrasting colour or upright grass. Tolerant of cold and dry conditions.                    |
| Found in mackenzie Country and near                             | Kurow in Nor     | th otago.                               |                               |  |  |
| Carex comans "Frosted curls"                                    | тс               | \$4.50                                  |                               |  |  |
| As with the C. comans this grass thrive                         | s nearly anyw    | here. The foliage tends                 | to green in ap                | pearance with white (fr <mark>ost</mark> | ed) curling tips. 50cm high.   |
| Carex flagellifera  | тс               | \$4.50                                  |                               |  | Canterbury sourced   |
| A lovely sedge found in damp ground                             | in the open or   | along forest margins. I                 | t has excellent               | colour all year round and                | is also good in pots or rock gardens. It can grow to 1m and needs very                           |
| little maintenance.   |                  |   |                               |  |  |
| Carex germinata   | тс               | \$4.50                                  |                               |  | Canterbury sourced   |
| Can grow from 50cm to 1.3m high. At                             | ractive flower   | r spikes in November to                 | February. Har                 | dy to frost and tolerant of              | wind. It is found throughout N Z on swamp margins, along streams and                             |
| open damp areas. The green foliage is                           | known to cut     | the skin if grasped and                 | pulled.                       |  |  |
| Carex littorosa   | тС               | \$4.50                                  |                               |  | Canterbury sourced   |
| A plant growing to 60cm tall that is for                        | und in marshe    | s or sandy tidal river ba               | nks. Erect habi               | it, leaves pale green to red             | d. Good for frosty, exposed and moist sites.   |
| Carex maorica   | тс               | \$4.50                                  |                               |  | Canterbury sourced   |
| A good plant for environmental planti                           | ngs as it has b  | ecome quite uncommor                    | n. It grows to 5              | Ocm tall and is often foun               | d in water on margins of swampy lakes, swamps and other damp areas. It                           |
| will tolerate quite dry sites and heavy                         | frost. It is gre | at for sun or shade.                    |                               |  |  |
| Carex secta   | тс               | \$4.50                                  |                               |  | Canterbury sourced   |
| Effective foliage. Ideal waterside sedge                        | e. Fast growing  | g. Flower panicles up to                | 1M dec to jan.                | Grows to 1.5 by 1.5m                     |  |
| Carex solandri  | тс               | \$4.50                                  |                               |  |  |
| A plant that prefers moist sites in sem                         | i-shade to full  | shade. It grows up-to 5                 | 0cm high. It is               | a forest plant so it is good             | for under-planting trees in damper areas. Will tolerate heavy frost, full                        |
| sun to shade, moist sites and wind exp                          | osure.           |   |                               |  |  |
| Carex testacea  | ТС               | \$4.50                                  |                               |  |  |
| A most sort after sedge. It is a densely                        | tufted plant     | growing from 30-60cm t                  | tall. It has light            | green foliage that has a co              | oppery tone towards the top of the plant. It is best suited to a well drained                    |
| sunny site and looks good in mass plan                          | ntings. Frost h  | hardy.                                  |                               |  |  |
| Carex trifida   |                  |   | PB5                           | \$10.00                                  |  |
|   |                  |   |                               | to 60cm, in bold clumps.                 | Although best in shady, wet places alongside water it can grow quite well                        |
| on a dry bank. It will grow in cold, sha                        | de as long as i  | it is not got overhead sh               | nading.                       |  |  |
| Carex virgata   | ТС               | \$4.50                                  |                               |  |  |
| A sedge that grows in swampy areas. I                           | t grows to 900   | cm tall and grows best i <mark>r</mark> | <mark>n d</mark> amp soils wl | nether sunny or shaded. If               | t will grow sometimes in dry sites.  |
| Chionochloa conspicua   |                  |   | PB5                           | \$10.00                                  |  |
| A tussock that makes an excellent feat                          | ure as it reser  | mbles a toetoe It will th               | rive in a numbe               | er of places, prefers to be              | sheltered from strong winds or coastal conditions. Best grown in a slightly                      |
| moist site in full sun to semi-shade. The                       | ne plant grows   | s to 1m but the flower p                |                               | -  |  |
| Chionochloa flavicans   |                  |   | PB3                           | \$10.00                                  |  |
| An excellent tussock Forms a lush gre                           |                  |   |                               |  |  |
|   |                  |   |                               |  | boks good as a single plant or a small hedge. It grows best in a slightly                        |
| moist, sunny site but will tolerate light<br>Chionochloa rigida |                  |   |                               |  | books good as a single plant or a small hedge. It grows best in a slightly<br>Canterbury sourced |

A hardy tussock found in dry sites from the Rakia and Hokitika catchment areas south and also on Banks Peninsula. It grows to 1m tall. It is hardy to frosts, exposed sites, and sunny sites.

| Chionochloa rubra                        | 1                |  | PB3  | \$10.00                                  |  |
|--|------------------|--|--|--|--|
| An excellent landscaping tussock that    | suits dry or we  | et areas. It is very effect              | ive grown in gr  | oups or mass plantings.                  | The damper the soil the redder the plant appears. It grows to 1.5m tall and    |
| is hardy to most sites including heavy   | frosts.          |  |  |  |  |
| Cortaderia richardii                     | ТС               | \$4.50                                   |  |  | Canterbury sourced   |
| Sun or shade, dry or moist Flower plur   | mes dec to jan   | Attracts birds Fast grow                 | <mark>rin</mark> g   |  |  |
| Cyperus ustulatus                        | TC               | \$4.50                                   |  |  | Canterbury sourced   |
| Great for planting in wet areas or alon  | igside waterwa   | ays or ponds. It can actu                | ally grow in sh  | allow water. It is a large               | and robust plant growing to 1m tall with flower heads reaching 1.2m with a     |
| dark brown appearance. Useful plant      | for environme    | ental or revegetation pla                | ntings.  |  |  |
| Desmoschoenus spiralis                   |                  |  | PB3  | \$10.00                                  | Canterbury sourced   |
| a sedge best grown in full sun in sandy  | conditions. F    | ound naturally along o <mark>u</mark>    | r coast line bin   | ding the dune system. I                  | t grows to 90cm high and puts out runners.                                     |
| Festuca actae                            | ТС               | \$4.50                                   |  |  | Canterbury sourced   |
| A small upright growing blue-green tu    | sscock reachin   | g 30-50cm in height. It <mark>i</mark> s | s tolerant of qu   | uite dry, exposed sites a <mark>n</mark> | d responds well to be divided every 3-4 years.                                 |
| Festuca coxii                            |                  |  | PB3  | \$10.00                                  |  |
| A densley tufted blue grass with a slig  | htly weeping r   | ature. Approximately 2                   | 0cm in height i  | t is worthwhile in a rock                | garden. It prefers to be in a semi-shaded sight with light sandy soil where it |
| keeps better colour. Quite frost hardy   | <u>/·</u>        |  |  |  |  |
| Hierochloes redolens                     |                  |  | PB3  | \$10.00                                  |  |
| A grass that grows in clumps from 45-    | 90cm tall. It is | found in wet grassland                   | and scrub thro   | ughout NZ. It is best pl <mark>a</mark>  | nted in a moist soil in sun or light shade.                                    |
| Isolepsis nodosa                         | TC               | \$4.50                                   |  |  | Canterbury sourced   |
| An uncommon rush that grows in stiff     | ly erect clump   | s upto 1m tall. It prefe <mark>rs</mark> | <mark>s moist conditions and the second s</mark> | ons and grows naturally                  | on banks around the estuary.   |
| Juncus edgariae                          | ТС               | \$4.50                                   |  |  | Canterbury sourced   |
| A rush growing upto 2m tall. Naturally   | found in dam     | p pasture, wet hollows r                 | iver and lake n  | nargins.                                 |  |
| Machaerina sinclairii                    | 1                |  | PB5  | \$10.00                                  |  |
| A grass like plant with thick drooping l | eaves from 30    | cm-1.5m long and flowe                   | ring stems 50c   | m-1m with long droopin                   | g panicles of fine rushy red flowers in late spring and early summer. It       |
| grows well in sun or semi-shade, mois    | st well drained  | soil but can tolerate dri                | er conditions.   |  |  |
| Poa cita                                 | тс               | \$4.50                                   |  |  | Canterbury sourced   |
| A graceful drooping tussock with very    | fine fawn grey   | foliage, it grows in a clu               | imp to 50 cm t   | all. A common plant of so                | crub and grassland in coastal to subalpine areas throughout N.Z. from          |
| Thames southward. Likes a dry sunny      | spot and looks   | s best when grown in po                  | or soil.   |  |  |
| Typha orientalis                         | тС               | \$4.50                                   |  |  | Canterbury sourced   |
|  |                  |  | out N.Z. A vigor   | ous deciduous plant gro                  | wing 2-3m tall. Although quite ornamental, it is far to invasive for the       |
| garden. Tolerates plenty of moisture a   | and needs a su   | nny spot.                                |  | _  |  |
| Uncinia leptostachya                     | ТС               | \$4.50                                   |  |  | Canterbury sourced   |
| Happy in sun or shade Grows in most      | conditions Sui   | table around ponds                       |  |  |  |
| Uncinia uncinata                         | тс               | \$4.50                                   |  |  | Canterbury sourced   |
| Robust, densely tufted species of sedg   | e that grows t   | o about 40 cm tall. Altho                | ough dependin  | g on conditions, it may g                | row taller.  |

#### **Climbers and Scramblers**



| Plant Name                             | Grade            | Price                           | Grade                        | Price                                     | Grade           | Price         | Canterbury        | sourced                               |
|--|------------------|---------------------------------|------------------------------|---|-----------------|---------------|-------------------|---------------------------------------|
|  |                  |                                 |                              |   |                 |               |                   |                                       |
| Brachyglottis sciadophila              |                  |                                 | PB3                          | \$10.00                                   |                 |               | Canterbury        | sourced                               |
| A climber that forms a shrubby mass    | in the absend    | ce of support. Flowers ar       | e l <mark>oose cluste</mark> | rs of small bright yellow dai             | isies. It is re | stricted to t | he South island.  |                                       |
| Carmichaelia kirkii                    |                  |                                 | PB5                          | \$10.00                                   |                 |               |                   |                                       |
| Sun or semi-shade, dry or moist Crea   | my white flow    | wers oct to dec Rare and e      | endangered B                 | ears leaves spring to summ                | er              |               |                   |                                       |
| Clematis forsterii                     |                  |                                 | PB5                          | \$15.00                                   |                 |               |                   |                                       |
| A hardy climber with white/green flo   | wers. Will ha    | abdle coastal cobditions.       | Keep the root                | run cool.                                 |                 |               |                   |                                       |
| Clematis paniculata                    |                  |                                 | PB5                          | \$15.00                                   |                 |               |                   |                                       |
| The most vigorous of the native Clem   | natis but diffic | cult to establish. Masses o     | f white flowe                | rs & feathery seed heads. R               | lequires a co   | ool root run  |                   |                                       |
| Clematis "Purity"                      |                  |                                 | PB5                          | \$15.00                                   |                 |               |                   |                                       |
| A cultivar between Clematis panicula   | ta and C. fors   | sterii. It is a hardier plant f | or normal ga                 | rden conditions but retains               | the large flo   | ower of C.pa  | aniculata. Requir | es a cool root run.                   |
| Clematis quadribracteolata             |                  |                                 | PB3                          | \$10.00                                   |                 |               |                   |                                       |
| One could describe this plant as quite | e ugly in appe   | earance but when you sm         | ell the lovely s             | scented purple brownish flo               | owers you w     | vill want one | e in your garden. | It is best described as a trailing or |
| climbing plant to 2m. Keep the roots   | cool when p      | lanted.                         |                              | _   |                 |               |                   |                                       |
| Fuchsia colensoi                       |                  |                                 | PB3                          | \$10.00                                   |                 |               |                   |                                       |
| Flowers late spring to early summer.   | Scrambling a     | and best suited to well dra     | <mark>ain</mark> ed semi-sha | aded sites planted at the <mark>ba</mark> | ase od othei    | r trees.      |                   |                                       |
| Helichrysum dimorphum                  |                  |                                 | PB5                          | \$10.00                                   |                 |               |                   |                                       |
| Dimorphum means occurring in two       |                  |                                 | -                            |   | small white     | flowers Dec   | c-April. You find | this endangered plant growing on      |
| river edges, steep terrace faces and t | he sides of go   | orges in the Waimakariri E      |                              | -   |                 |               |                   |                                       |
| Metrosideros diffusa                   |                  |                                 | PB3                          | \$10.00                                   |                 |               |                   |                                       |
| A clinging climber with small clusters | of white flow    | vers. It likes a cool or sha    |                              |   | vell drained    | site with su  | n or shade.       |                                       |
| Parsonsia capsularis                   |                  |                                 | PB3                          | \$15.00                                   |                 |               |                   |                                       |
| A semi vigourous climber. Small but    | sweetly scent    | ted flowers in spring and       | summer. Pref                 | ers cool root run.                        |                 |               |                   |                                       |

| Passiflora tetrandra   | PB3  | \$10.00                        |                    |  |  |  |  |  |  |
|--|--|--------------------------------|--------------------|--|--|--|--|--|--|
| A slender climber, usually growing by tendrils. It produces scented greenish white flowers Nov to Dec. Male and female flowers are carried on separate plants, so both must be grown closely   |  |                                |                    |  |  |  |  |  |  |
| for fruiting to occur. Needs a cool root run and any reasonable soil.  |  |                                |                    |  |  |  |  |  |  |
| Rubus cissiodes  | PB3  | \$10.00                        | Canterbury sourced |  |  |  |  |  |  |
| A vigorous and vicious climber with white  | e panicles of flowers in spring. It i <mark>s an</mark> attracti | ive plant if you have space to | avoid its thorns.  |  |  |  |  |  |  |
| Rubus schmelioides   | PB3  | \$10.00                        | Canterbury sourced |  |  |  |  |  |  |
| This looks like R. Cissioides but is less vicio  | ous.   |                                |                    |  |  |  |  |  |  |
| Rubus squarrosus   | PB3  | \$10.00                        | Canterbury sourced |  |  |  |  |  |  |
| A vigorous and sparsely foliaged climber found throughout New Zealand, with white flowers in spring. Plant in either a dry or moist soil in full sun. Frost hardy and can cope with an exposed |  |                                |                    |  |  |  |  |  |  |
| aspect.  |  |                                |                    |  |  |  |  |  |  |

## Hebes, Heliohebes and Parahebes



| Plant Name                              | Grade          | Price                     | Grade           | Price                                      | Grade         | Price        | Canterbury sourced                           |
|---|----------------|---------------------------|-----------------|--|---------------|--------------|--|
|   | _              |                           |                 | _  |               |              |  |
| Hebe "anomala"                          |                |                           | PB3             | \$10.00                                    |               |              |  |
| Grows 1.2m with purplish tipped leave   | es. White fl   | owers in summer. Hardy    | to full sun, di | ry and exposed conditions.                 | Does best     | if pruned qເ | uite hard each year.                         |
| Hebe "Inspiration"                      |                |                           | PB3             | \$10.00                                    |               |              |  |
| A neat compact shrub suited for coast   | al localities, | usually growing to about  | 75cm. In Chi    | ristchurch the purple flower               | rs appear in  | November-    | December and may appear as early as July. It |
| prefers sun/semi-shade in a slightly dr | ier site with  | good airflow.             |                 | _  |               |              |  |
| Hebe "James Stirling"                   |                |                           | PB3             | \$10.00                                    |               |              |  |
| A fairly slow growing plant 40cm tall b | y 60cm. It fo  | rms a flat topped shrub v | vith rich golde | en foliage and white flow <mark>ers</mark> | s in early su | mmer. It is  | quite hardy.                                 |
| Hebe albicans                           | ТС             | \$4.50                    | PB5             | \$10.00                                    |               |              |  |

| A compact shrub up to 1 m high. It is q    | uite hardy, su   | uits full sun,will stand s <mark>c</mark> | <mark>me shade. W</mark> h                   | hite flowers for about 1 <mark>mo</mark> nth during December.  |
|--|------------------|---|--|--|
| Hebe Red Edge                              |                  |   | PB3  | \$10.00  |
| When it flowers, they are violet in cold   | our and appea    | ir in Summer. Hardy to <mark>c</mark>     | lr <mark>y and cold co</mark>                | onditions. Grows 60-80c <mark>m.</mark>  |
| Hebe annulata                              |                  |   | PB3  | \$10.00  |
| A whipcord hebe 10-15cm tall. Quite        | hardy, will hai  | ndle a bit of wind exposu                 | ire. Is best gro                             | own in a well drained site in full or semi-shade. Great as a low border.                                 |
| Hebe armstrongii                           |                  |   | PB3  | \$10.00  |
| A 1m tall whipcord hebe with a round       | ed appearanc     | e. It has a greeny-yellow                 | foliage and ra                               | arely flowers. This plant is best used as a foliage plant due to its conifer like appearance. It is very |
| hardy and will do well in all sites except | ot overly mois   | t.  |  |  |
| Hebe biggarii                              |                  |   | PB3  | \$10.00  |
| A small prostrate hebe that grows 10c      | m by 20cm ar     | nd has small white flow <mark>e</mark> r  | <mark>s</mark> . It will handl               | le frost, dry/moist, full s <mark>un</mark> , semi-shade and exposed sites.                              |
| Hebe decumbens upright                     |                  |   | PB3  | \$10.00  |
|  |                  | ery black stems, shiny de                 | ep green folia                               | ge and gets white flowers tinged with pink from Dec to Feb. Best in semi-shade, free draining soil       |
| but will tolerate full sun and dry condi   | tions.           |   |  |  |
| Hebe diosmifolia                           | TC               | \$4.50                                    | PB5  | \$10.00  |
|  |                  |   | It flowers quit                              | te profusely and is hardy to full sun and quite dry conditions. It is only moderately hardy to light to  |
| medium frost and should be planted in      | 1 a sheltered s  | site.                                     | <b>—</b> ——————————————————————————————————— |  |
| Hebe edinensis                             |                  |   | PB3  | \$10.00  |
|  |                  |   |  | r, it should be trimmed <mark>to</mark> maintain a good shape.   |
| Hebe elliptica                             | TC               | \$4.50                                    | PB5  | \$10.00  |
|  | vers, during la  | ate spring and early sum                  |  | to harsh conditions, a g <mark>ood</mark> coastal plant.   |
| Hebe Emerald Gem                           |                  |   | PB3  | \$10.00  |
| A low bun shaped plant growing 20-30       | cm tall, with    | attractive fresh green se                 | mi whipchord                                 | foliage.   |
| Hebe epacridea                             |                  |   | PB3  | \$10.00  |
| It has white flowers during May-June       | and grows 10     | cm x 50cm.  It will toler <mark>a</mark>  | t <mark>e</mark> frost, full su              | in, moist but well draine <mark>d s</mark> oils in exposed sites.  |
| Hebe Lindsayi                              |                  |   | PB3  | \$10.00  |
| An erect rounded shrub to about 75cn       | n. Pale pink flo | owers in summer.                          |  |  |
| Hebe ' MacEwanii'                          | TC               | \$4.50                                    | PB5  | \$10.00  |
| A compact shrub growing 50 cm, with        | small narrow     | blue/grey leaves on pur                   | ol <mark>ish stems. Pa</mark>                | ile mauve flowers are bo <mark>rn</mark> e in Summer.  |
| Hebe macrantha                             |                  |   | PB3  | \$10.00  |
| This hebe grows to 60 cm and produc        | es large white   | e flowers.A light pruning                 | after flowering                              | g will encourage more c <mark>om</mark> pact growth  |
| Hebe mckean                                | 1                |   | PB3  | \$10.00  |
| Growing 40 x 60cm with white flowers       | . Ideal as an (  | edging plant, pot or a sm                 | all rock garder                              | n.   |
| Hebe odora                                 | тс               | \$4.50                                    | PB5  | \$10.00  |
| It grows to 1.5m tall and has white flo    | owers in late s  | pring. A light pruning or                 | clipping is rec                              | commended after flowe <mark>ring</mark> helps to keep it compact.  |
| Hebe odora "Prostrata"                     | 1                |   | PB3  | \$10.00  |
| A hardy and easy to grow plant, growi      | ng to 20cm ta    | ll x 60cm wide with smal                  | white flowers                                |  |
| Hebe pimelioides "Quicksilver"             | 1                |   | PB3  | \$10.00  |
| Attractive grey foliage and blue/purple    | e flowers in su  | Immer. It grows to 45cm                   |  | wide. It is best grown in full sun, dryer conditions with good airflow.                                  |

| Hebe pimelioides var glauca                 | 1                 |                             | PB3                            | \$10.00                        |   |
|---|-------------------|-----------------------------|--------------------------------|--------------------------------|---|
| An attractive plant that can fall over a    | d become d        | ecumbent with age. Gre      | at for rock ga                 | dens. It has a Violet-blue     | flower in summer.   |
| Hebe pinguafolia                            | тс                | \$4.50                      | PB5                            | \$10.00                        |   |
|   |                   | · · ·                       |                                | a · ·                          | t in full sun, dry, exposed sites. It is frost hardy.                         |
|   | тс                | \$4.50                      | PB5                            | \$10.00                        |   |
| This plant grows to 45cm then become        | es decumban       | t and sprawling. It is from |                                | s full sun and well draine     | d sites.  |
| Hebe recurva                                | тс                | \$4.50                      | PB5                            | \$10.00                        |   |
| It grows to 90cm tall and has spikes o      | f white flowe     | ers in summer. It needs r   | pruning an                     | d likes a sunny, well drain    | ed site. It is good for small gardens.  |
| Hebe speciosa                               | 1                 |                             | PB3                            | \$10.00                        |   |
| A rounded bushy shrub growing from          | 1-2m. The flo     | ower colour can range fro   | om beetroot p                  | ourple to violet purple. It is | s quite hardy. Good airflow is essential so it is suited to an exposed site.  |
| Ideal in full sun, dry areas and in seasion | de localities.    |                             |                                |                                |   |
| Hebe stricta                                |                   |                             | PB3                            | \$10.00                        |   |
| Growing from 1.5-3.5m in the garden.        | <br>This plant ap | pears to be quite hardy     | wherever you                   | grow it. It has white flowe    | er spikes from December to March.   |
| Hebe strictissima                           |                   |                             | PB3                            | \$10.00                        | Canterbury sourced  |
| A local plant that grows to 1-2.5m tall     | and has whit      | e flowers that cover the    | plant in summ                  | ner. It is not a fast growing  | g plant but it is quite hardy. Trim to keep tidy.                             |
| Hebe subalpina                              | тс                | \$4.50                      | PB5                            | \$10.00                        |   |
| A densely branched shrub growing upt        | o 2m tall tha     | t grows naturally in dam    | p montane to                   | sub-alpine areas. It is fre    | e flowering and the flowers appear December to January and are white. It is   |
| hardy to frost full sun/semi-shade, mo      | ist and expos     | ed conditions.              |                                | _                              |   |
| Hebe topiaria                               | тс                | \$4.50                      | PB5                            | \$10.00                        |   |
|   | -                 | all, produces white flowe   | rs in summer.                  | Blue-grey foliage is attrac    | ctive. Forms a neat ball shape. It prefers a site in full sun, is tolerant of |
| heavy frost and only requires average       | 1                 |                             |                                |                                |   |
| Hebe townsonii                              | тс                | \$4.50                      | PB5                            | \$10.00                        |   |
|   | s white flowe     | ers with a hint of mauve i  |                                | -                              | nade and requires a light pruning after flowering.                            |
| Hebe Waireka                                |                   |                             | PB3                            | \$10.00                        |   |
| Thick green leaves with purple flower       | spikes in sum     | imer. Grows to 1m. Trin     | <mark>nonce a year,</mark>     | usually after flowering.       |   |
| Hebe Wiri Image                             |                   |                             | PB3                            | \$10.00                        |   |
|   | high, with fro    | esh green foliage and lon   | g racemes of                   | violet flowers, mostly in e    | arly summer. A popular plant for mass planting.                               |
| Hebe Wiri Mist                              |                   |                             | PB3                            | \$10.00                        |   |
| A spreading shrub up to 60 cm high an       | d more acros      | ss, which bears masses o    | <mark>f w</mark> hite flower   | s from late spring. A popu     | ul <mark>a</mark> r plant for mass planting.                                  |
| Hebe Wiri Splash                            |                   |                             | PB3                            | \$10.00                        |   |
| A dense shrub growing 50 x 70 cm, wit       | h yellowish g     | reen foliage and a single   | <mark>fl</mark> ush of lilac t | flowers in early summer,       | and it is also cold hardy.  |
| Hebe youngii                                |                   |                             | PB3                            | \$10.00                        |   |
|   |                   |                             |                                | November-December and          | they are whitish in the tube with lobes that are violet. It only grows to     |
| 25cm tall but will spread to 60cm. A g      | reat plant for    | r the garden or even in a   |                                | -                              |   |
| Parahebe "Mt. Dalgety"                      |                   |                             | PB3                            | \$10.00                        |   |
| Sun or semi-shade, moist, well drained      | White flowe       | ers Ideal for rock garden   |                                |                                |   |


#### Ferns



| Plant Name                               | Grade Price                                  | Grade                        | Price                                       | Grade Price                    | Canterbury sourced                            |
|--|--|------------------------------|---|--------------------------------|---|
|  | _  |                              | _   |                                |   |
| Asplenium Maori Princess                 |  | PB3                          | \$17.50                                     |                                |   |
|  |  |                              |   |                                |   |
| A semi-hardy fern best grown in well o   | drained soil that is not too dry. Semi-s     | shade is best b              | ut will grow in a spot that                 | gets more sun if you av        | oid the hottest part of the day. Grows to 1m. |
| Blechnum chambersii                      |  | PB3                          | \$17.50                                     |                                |   |
| A low growing fern to 50cm in height.    | Suits semi-shade to full shade in a sit      | e that does no               | ot get to dry.                              |                                |   |
| Blechnum discolor                        |  | PB3                          | \$17.50                                     |                                |   |
| A hardy fern that prefers semi-moist c   | conditions and semi-shade. Will form         | a small trunk.               | Grows to max of 1.2m.                       |                                |   |
| Blechnum fluvatile                       |  | PB3                          | \$17.50                                     |                                |   |
| Delightful symmetrical fern like a start | fish. Easy to grow in a light soil and light | gh <mark>t shade. Doe</mark> | es not like to dry out. 30 <mark>-</mark> 4 | 4 <mark>0cm max height.</mark> |   |
| Blechnum novae zealandiae                |  | PB3                          | \$17.50                                     |                                |   |
| Very hardy. New fronds pink in the su    | in. A popular fern for revegatation and      | <mark>d o</mark> rnamental p | plantings. Grows to 1m w                    | ith a spread of 1.5m           |   |
| Blechnum penna-marina                    |  | PB3                          | \$10.00                                     |                                |   |
| A grouncover Fern common througho        | ut NZ. Easy to grow in sun or semi-sha       | ide, moist. Ide              | eal for rock garden or un <mark>de</mark>   | er shrubs.                     |   |

We also have access to a wide range of other varieties that we do not grow ouselves. If we do not have what you seek please ask our staff.

#### Shrubs and Trees



| Plant Name                                    | Grade         | Price                                   | Grade                        | Price                           | Grade          | Price         | Canterbury sourced                                     |
|---|---------------|---|------------------------------|---------------------------------|----------------|---------------|--|
|   |               |   |                              |                                 |                | _             |  |
| Agathis australis                             |               |   | PB5                          | \$10.00                         |                |               |  |
| Semi-shade, moist, sheltered. Can han         | dle medium    | frost. Slow growing                     |                              |                                 |                |               |  |
| Alectryon excelsus                            |               |   | PB5                          | \$10.00                         | PB18           | \$30.00       | Canterbury sourced                                     |
| Semi-shade, moist, sheltered. Can han         | dle medium    | frost. Fruit in spring & ea             | rl <mark>y</mark> summer. A  | Attracts birds.                 |                | _             |  |
| Aristotelia fruiticosa                        |               |   | PB3                          | \$10.00                         |                |               | Canterbury sourced                                     |
| Will thrive in any good soil. Trim occas      | ionally to re | tain a good shape Small a               | ttractive flow               | ers spring to early summer      | . Semi shad    | e to full sun | . Grows from 1-2m.                                     |
| Aristotelia serrata                           |               |   | PB5                          | \$10.00                         | PB18           | \$30.00       | Canterbury sourced                                     |
| A fast growing tree up to 5 m. Large cl       | usters of sm  | all rose-pink flowers durin             | g October, fo                | llowed by small dark red- b     | olack berries  | which attra   | acts birds. In colder areas it is deciduous. Prefers a |
| good moist soil and an open situation.        | Ideal in sen  | ni-shade. Ideal plant for er            | osion control                |                                 |                |               |  |
| Brachyglottis greyii                          |               |   | PB3                          | \$10.00                         |                |               |  |
| Sun or shade, good drainage. Bright ye        | ellow daisy f | lowers dec to mar Coasta <mark>l</mark> | t <mark>olerant</mark> . Vei | ry hardy. Grows to 1.5m x 1     | L.5m           |               |  |
| Brachyglottis hectorii                        |               |   | PB5                          | \$10.00                         |                |               |  |
|   | l plant with  | distinctive leaves grows fr             | om 1.2 -1.8m                 | high. It needs moist soil a     | nd in is best  | in shade or   | part shade in dryer areas. Its white flowers appear    |
| from December through to February.            | -             |   |                              | -                               |                |               |  |
| Brachyglottis Leonard Cockayne                |               |   | PB5                          | \$10.00                         |                |               |  |
|   |               |   |                              | December to January on p        | anicles. It is | an excellen   | t plant for growing in dry places and coastal          |
| districts, it is also hardy in all districts. | Prune regul   | arly to keep it shapely and             | -                            | 1                               |                |               |  |
| Brachyglottis monroi                          | 1             |   | PB3                          | \$10.00                         |                |               |  |
| Sun or semi-shade, dry. Yellow daisy-li       | ke flowers d  | lec to mar. Compact roun <mark>c</mark> |                              | ) x 90cm                        |                |               |  |
| Brachyglottis repanda                         |               |   | PB5                          | \$10.00                         |                |               |  |
|   |               |   | - November.                  | It is a little frost sensitive. | A little prun  | ing after flo | wering will help keep a good shape. It will grow in    |
| most soil types except for very wet co        | naitions. C   | oastal tolerant.                        | DDC                          | 1 0 40 00                       |                |               |  |
| Carmichaelia angustata                        | ]             |   | PB5                          | \$10.00                         |                |               |  |

| Semi-shade, dry or moist. Purple flowers feb to ap.r Will not tolerate salty wind. Attracts birds. 2m   |              |
|---|--------------|
| Carmichaelia arborea PB12 \$30.00   |              |
| A hardy shrub, growing to 3m high. This is a good plant for sand dune restoration and slope stabilisation.  |              |
| Carmichaelia crassicaulis LBP \$10.00   |              |
| Stiff erect shrub Purplish or cream flowers in summer Ranges from 30cm to 2m tall Easily grown  |              |
| Carmichaelia glabrescens PB5 \$10.00  |              |
| A weeping broom growing to 3m in the garden. The flower is a Rosy Pink from Mid December. Perfers well drained sites.   |              |
| Carmichaelia monroi LBP \$10.00   |              |
| A dwarf, much branched shrub approx. 15cm tall and 20cm in diameter. The flowers are large for the plant and their pinkish purple colour stands out from the yellowish green ste  | ems. Prefers |
| a well drained soil and full sun.   |              |
| Carmichaelia muritai PB5 \$10.00  |              |
| This nationally endangered tree grows up to 5-6m tall. Flowers from December to January are white with purple/violet markings. Best planted in a free draining, fertile soil in a sur   | nny,         |
| sheltered position. Endemic to the South Island, Marlborough, vicinity of Clifford Bay.   |              |
| Carpodetus serratus PB5 \$10.00 PB18 \$30.00 Canterbury sourced   |              |
| A good canopy tree and very hardy. Eventually up-to 10m tall. White star like flowers when mature. Flowers are produced in profusion during November-March and are fragrant.  | . Fruit is   |
| attractive to birds. It likes a damp semi-shaded spot but can tolerate dry. Hardy to heavy frosts.  |              |
| Coprosma aerolata PB3 \$10.00   |              |
| Slow growing small leaved shrub to 5m. Fruits are purple/black from marc <mark>h o</mark> nwards.   |              |
| Coprosma crassifolia PB3 \$10.00 Canterbury sourced   |              |
| A much branched divaricating shrub to 2m tall. White/cream coloured fruit during March and April which is attractive to birds. It is found in scrub, tussock-lands, river terraces, re  | ocky places  |
| and forests. It will handle heavy frost, full sun to semi-shade, dry and exposed sites.   |              |
| Coprosma linarifolia TC \$4.50  |              |
| Fast growing. Very hardy, prefers open situation. Insignificant flower. Fruit translucent white drupe 6mm long A fairly fast growing shrub that can get to 8m in a forest setting. It is  | s very hardy |
| and prefers an open situation.  |              |
| Coprosma lucida TC \$4.50 Canterbury sourced  |              |
| Quite often used as a nurse plant in revegetation projects. It has orange/red fruit in Feb and Mar. Half hardy to frosts, grows in a variety of situations, full sun/semi-shade, dry, m   | oist,        |
| exposed, coastal areas. It prunes well so can be quite useful for filling a gap in the garden.  |              |
| Coprosma propinqua TC \$4.50 PB5 \$10.00 Canterbury sourced   |              |
| A variable species which is known to grow from 1-6m high. It has a pale blue-violet blue fruit from March to May. It is found throughout New Zealand in lowland, forests, forest n  | hargins,     |
| streambanks, scrublands, gravelly places and along the edges of swamps and bogs. It does best in an open sunny site. Coprosma repens TC \$4.50  |              |
|   |              |
| A vigorous coastal plant. Orange fruit March to April attractive to birds. Frost sensitive, does best in a coastal, dry and exposed site. It will make a tight hedge.   |              |
| Coprosma rhamnoides PB3 \$10.00 Canterbury sourced  |              |
| A dainty divaricating shrub that grows to 3m slowly. Berries only appear on the female plant and go from bright red to almost black when ripe. It is most suited to a dry and expose  | sed site and |
| is hardy to frost. It is suitable for a low hedge and requires little trimming.   |              |
|   |              |
| Coprosma rhamnoides "Canterbury Gold" PB3 \$10.00   |              |
| Coprosma rhamnoides "Canterbury Gold" PB3 \$10.00 Our very own selected form of C. rhamnioides. It has a vibrant green/gold foliage Berries only appear on the female plant and go from bright red to almost black when ripe. It is | most suited  |

| Coprosma robusta                         | ТС                | \$4.50                                     |                              |   |                  | Canterbury sourced  |
|--|-------------------|--|------------------------------|---|------------------|---|
| A rapid growing plant with vast amou     | unts of orange-   | red fruit for long period                  | ls that birds fin            | nd attractive. Capable of g               | rowing to 6m t   | all and is good for filling a gap. Can be pruned to shape if    |
| required. Will handle most condition     | ns including ext  | reme frost and coastal s                   | ites.                        |   |                  |   |
| Coprosma rotundifolia                    |                   |  | PB3                          | \$10.00                                   |                  | Canterbury sourced  |
| A shrub or small tree to 5m tall. Smal   | I round leaves    | range from pale green t                    | to purplish or k             | pronze. It is found through               | out New Zeala    | and in lowland and montane forests, in scrub or alongside       |
| riverbanks. It prefers sun or semi-sha   | ade in slightly r | moist conditions.                          |                              |   |                  |   |
| Coprosma rubra                           |                   |  | PB3                          | \$10.00                                   |                  | Canterbury sourced  |
| A plant that grows to 2-3m tall. It ca   | n withstand he    | avy frost, full sun and se                 | mi-shade, dry                | or exposed sites. Its fruit               | is white and ri  | pens May to June.   |
| Coprosma rugosa                          |                   |  | PB5                          | \$10.00                                   |                  |   |
| Quick growing upright shrub to 3m ta     | all. It has large | amounts of pale blue fr                    | uit which is hig             | shly attractive to birds. It              | is extremely h   | ardy and will tolerate most sites.                              |
| Coprosma rugosa 'Midnight'               |                   |  | PB3                          | \$10.00                                   |                  |   |
| A C. rugosa selection with fine dark for | oliage and irreg  | gular shape. Grows to 45                   | -60cm.                       |   |                  |   |
| Coprosma taylorii                        | TC                | \$4.50                                     |                              |   |                  | Canterbury sourced  |
| A shrub to 3m tall. The pale gold-clea   | r fruit Appears   | in late January-April. It                  | will tolerate fr             | rost, sun or semi-shade, <mark>d</mark> i | ry, moist and e  | exposed sites.  |
| Coprosma 'Taiko'                         |                   |  | PB3                          | \$10.00                                   |                  |   |
| A prostrate shrub with dark green lea    | aves that forms   | s a dense groundcover. C                   | Can be used for              | r traling down retaining w                | alls. Very hard  | iy.   |
| Coprosma virescens                       |                   |  |                              |   | PB12             | \$30.00 Canterbury sourced                                      |
| An attractive divaricating growing 2-3   | Bm high. It has   | an overall golden coppe                    | ry glow from it              | ts extremely tangled brand                | ches. An excell  | ent garden plant suitable for growing as a specimen, in         |
| groups or for hedging. Very tough pla    | ant, tolerant of  | poor soils and dry cond                    | itions.                      |   |                  |   |
| Cordyline australis                      | ТС                | \$4.50                                     | PB5                          | \$10.00                                   | PB18             | \$30.00 Canterbury sourced                                      |
|  |                   |  |                              |   | plant in a tub   | . The flowers are sweetly scented while the fruit is highly     |
| attractive to birds. It is hardy to sun, |                   |  |                              |   |                  |   |
| Corokia "Bronze Knight"                  | ТС                | \$4.50                                     | PB5                          | \$10.00                                   |                  |   |
| An erect shrub that produces yellow      | flowers and re    | ed fruit. It will grow to f <mark>r</mark> | o <mark>m 1.8-2.4 m</mark> : | tall. Makes a great hedg <mark>e</mark>   | and is hardy t   | o dry exposed conditions.                                       |
| Corokia buddleioides                     | TC                | \$4.50                                     | PB5                          | \$10.00                                   |                  |   |
|  | -                 |  | ry flowers Oct               | - Dec followed by red/yell                | ow berries. At   | tractives birds. Lightly prune to keep in shape. Hardy to dry   |
| coastal sites and frost. Prefers a sunn  | y site. Grows t   | o 3.5m                                     |                              |   |                  |   |
| Corokia cotoneaster                      |                   |  | PB3                          | \$10.00                                   |                  | Canterbury sourced  |
|  |                   |  |                              | sh 1-3 meters tall. Very to               | plerant of dry e | exposed sites including coastal winds. It can be clipped.       |
| Bright yellow flowers in October to Ja   | anuary are follo  | owed by Red/yellow/ora                     |                              | <b>*</b> 40.00                            |                  |   |
| Corokia Frosted Chocolate                |                   |  | PB5                          | \$10.00                                   |                  |   |
| A lovely neat shrub with quite rich ch   |                   |  |                              |   |                  |   |
| Corokia x virgata cheesemanii            | ТС                | \$4.50                                     | PB5                          | \$10.00                                   | PB12             | \$30.00   |
|  |                   |  | . Best grown in              | a sunny site and is hardy                 | to frost and co  | pastal exposure. The flowers are yellow and appear              |
| September to November followed by        | red berries th    | at birds find attractive.                  | 000                          | <b>*</b> ( <b>a a a</b>                   |                  |   |
| Corynocarpus laevigatus                  |                   |  | PB5                          | \$10.00                                   |                  |   |
|  |                   |  | ould be treated              | l as deadly poison. Conside               | ered frost sens  | sitive and is best grown in coastal conditions in Christchurch. |
| Suits a sunny site, rich deep soil, well | drained and a     | dequate moisture.                          |                              |   |                  |   |

| Cyathodes colensoi                        |                                   | PB3                                  | \$10.00                      |                                |  |
|---|-----------------------------------|--------------------------------------|------------------------------|--------------------------------|--|
| Sprawling bush/shrub up-to 2m wide b      | y 50cm tall. Small white flow     | ers followed by fruit t              | hat ranges from pink, rec    | l o <u>r white infai</u>       | rly widespread in the mountains.                                 |
| Dacrycarpus dacrydioides                  |                                   | PB5                                  | \$10.00                      |                                | Canterbury sourced   |
| The tallest of our native trees reaching  | its full potential after about 7  | 750 years. Prefers grov              | ving in wet swamplands l     | but will grow ir               | n dryer sites if sheltered. Ranging from a straggly brown        |
| appearance through to a green giant co    | overed in red fruit which is high | ghly sort after by birds             |                              |                                |  |
| Discaria toumatou                         |                                   | PB3                                  | \$10.00                      |                                | Canterbury sourced   |
| A spiny shrub or tree reaching up-to 5m   | n tall and found in dry riverbe   | eds, open rocky places               | and sand dunes from the      | e coast to suba                | lpine regions. The thorns are vicious. It needs a dry sunny      |
| site but makes a wonderful contrasting    | plant or home security syste      | em.                                  |                              | _                              |  |
| Dodonaea viscosa                          |                                   | PB5                                  | \$10.00                      | PB18                           | \$30.00 Canterbury sourced                                       |
|   |                                   |                                      | er plant. It is quite fast g | rowing and pre                 | fers a site protected from frost (especially when young).        |
| Grow in well drained light to medium so   |                                   |                                      |                              | _                              |  |
| Dodonaea viscosa "purpurea"               | TC \$4.50                         | PB5                                  | \$10.00                      |                                |  |
| Very similar to its green counterpart bu  | it does not like coastal condit   |                                      | rdier to frost. Trim light   | <mark>y t</mark> o prevent be  |  |
| Eleaocarpus hookerianus                   |                                   | PB3                                  | \$10.00                      |                                | Canterbury sourced   |
| A medium sized tree from 4-12m high t     | hat passes through a distinct     | juvenil <mark>e s</mark> tage. Likes | a moist site and prefera     | bly shady.                     |  |
| Griselinia littoralis                     | TC \$4.50                         | PB5                                  | \$10.00                      | PB18                           | \$30.00 Canterbury sourced                                       |
| Hardy tree up to 7m if left untrimmed.    | Can be used for hedging. Vib      | rant green foliage will              | l withstand the full range   | of conditions f                | from coastal, wet, dry, sun, shade, wind and heavy frost.        |
| Excellent container plant. It does best   | when given space to grow.         |                                      |                              |                                |  |
| Halocarpus bidwillii                      |                                   | PB3                                  | \$10.00                      |                                |  |
| A low growing spreading shrub up to 1-    | -2m. Can be grown in a rock g     | arden <mark>or</mark> in damp plac   | ces. Can be clipped to ma    | aintain shape.                 |  |
| Hedycarya arborea                         | TC \$4.50                         | PB5                                  | \$10.00                      |                                | Canterbury sourced   |
| Tree to 6m, ideal for larger gardens. Th  | ne fruit is orange-red. It is hig | hly attractive to birds.             | The flowers are a cream      | y-green, and t                 | hey appear in Sep-Dec. It prefers shelter and is frost           |
| sensitive. It grows best in moist, sun or | r semi-shaded areas away fro      | m strong winds.                      |                              |                                |  |
| Helichrysum intermedium                   |                                   | PB3                                  | \$10.00                      |                                |  |
| A small plant with creamy white flower    | s in summer that grows to a l     | height of 30cm. It need              | ds a well drained gritty so  | oil and does we                | ell in rock gardens or small pots.                               |
| Helichrysum lanceolatum                   | TC \$4.50                         |                                      |                              |                                | Canterbury sourced   |
| A shrub to 3m tall. It has tiny flowerhe  | ads with clusters of creamy/v     | vhite s <mark>cen</mark> ted flowers | October-November.It ne       | <mark>ed</mark> s full sun and | d dry rocky sites are best.                                      |
| Helichrysum parvifolium                   |                                   | PB3                                  | \$10.00                      |                                |  |
| The yellow flowered helichrysum that f    | lowers November-March. It         | grows to 50cm. Best i                | n full sun, with a well dra  | ined soil. Idea                | I for rock gardens and pots.                                     |
| Hoheria angustifolia                      |                                   | PB5                                  | \$10.00                      | PB18                           | \$30.00 Canterbury sourced                                       |
| Slender tree to 10m. It has clusters or   | pure white flowers in Decem       | ber-March. The juven                 |                              | ricating branch                | nes with a slightly weeping habit. It is best grown in full sun, |
| dry or wet, and exposed site. It is not p |                                   |                                      |                              | -                              |  |
| Kunzea robusta                            | TC \$4.50                         |                                      |                              |                                | Canterbury sourced   |
| Hardy tree to 15m high in the wild. Clus  | sters of small white flowers fr   | om Sep to Feb. Prune                 | after flowering and you      | can stop the tr                | ee growing so tall or getting leggy. It is quite quick growing   |
| and prefers full sun/semi-shade, dry or   | moist and exposed sites. It is    | s frost hardy. Mt Herb               | ert Port Hills Variety       |                                |  |
| Kunzea serotina                           | TC \$4.50                         |                                      |                              |                                | Canterbury sourced   |
| Hardy tree to 15m high in the wild. Clus  | sters of small white flowers fr   | om Sep to Feb. Prune                 | after flowering and you      | can stop the tr                | ee growing so tall or getting leggy. It is quite quick growing   |
| and prefers full sun/semi-shade, dry or   | moist and exposed sites. It is    | s frost hardy. Canterbu              | ury plains Variety           |                                |  |

| Leptospermum scoparium   | ТС  | \$4.50   |  |   |  |  |  |
|--|---|--|--|---|--|--|--|
| A very hardy plant to 4m. White flower   | s quite often   | with a pink center.  | It prefers   | s an open s   | ituation in full sun with  | good drainage.   | . Makes an ideal hedge, great for erosion control and fast   |
| growing. Prune after flowering to stop   | the plant bed   | coming leggy.  |  |   |  |  |  |
| Leucopogan fasciculatus  |   |  | Р  | B3  | \$10.00  |  |  |
| A slow growing shrub or small tree up  | to 5m. It req   | uires a dry spot in s  | un <mark>or s</mark> ei  | mi-shade.   | It has small flowers foll  | o <mark>w</mark> ed by red be  | rries in autumn.   |
| Lophomyrtus "Kathryn"  |   |  | Р  | B5  | \$10.00  |  |  |
| A small tree to 2m with deep purplish-   | red colouring   | , anda creamy-whi  | te flower  | which is f  | ollowed by a red berry.  | It prefers a well  | drained soil in a sunny position.  |
| Lophomyrtus obcordata  | тс  | \$4.50   | Р  | B5  | \$10.00  |  | Canterbury sourced   |
| A spreading shrub upto 5m high. It has   | s a creamy-w  | hite flower in Dec-F   | eb. It pre   | efers sun o   | r shade in a moist but w   | vell drained soil.   | It will handle exposure to wind and frost, although it can get   |
| some damage from frost when young.   | Coastal wind  | l intolerant.  |  |   |  |  |  |
| Melicope simplex   |   |  | Р  | B3  | \$10.00  |  | Canterbury sourced   |
| Grows up to 5m tall but in exposed cor   | nditions usua   | lly only reaches 2-3   | m. The fl  | lowers attr   | act insects which in tur   | n will attract bir   | ds like the fantail. Not fussy about conditions which makes it   |
| ideal for exposed sites. Branches inter  | lacing and wi   | th a light prune will  | l bush up  | well.   |  |  |  |
| Melicytus alpinus  |   |  | Р  | B3  | \$10.00  |  | Canterbury sourced   |
| Low rigid shrub grows 50cm x 1m. It have   | as interlacing  | branches and few   | leaves. It   | has tiny w  | hite bell shaped flower  | s in October-No  | ovember followed by white to dull blue berries. It grows   |
| naturally on rocky outcrops and in sno   | w tussock gra   | asslands or fellfeilds   |  |   |  |  |  |
| Melicytus micranthus   |   |  | P  | B3  | \$10.00  |  |  |
| A divaricating but erect shrub reaching  | 2m. It prefe  | rs a dry situation b   | ut w <mark>ill g</mark> ro   | ow nearly a   | anywhere. It has purple  | e <mark>/bl</mark> ack berries f                                     | rom November-May.  |
| Melicytus obovatus   |   |  | Р  | B3  | \$10.00  |  |  |
| Hardy shrub to 2-3m tall. It is naturall   | y a coastal pl  | ant and will withsta   | and expos  | sed, dry, fu  | Ill sun and frosts. It has   | very small flowe   | ers but attractive purple berries.   |
| Melicytus ramiflorus   | тс  | \$4.50   | P  | B5  | \$10.00  |  | Canterbury sourced   |
|  |   | +  |  |   |  |  |  |
| Best suited for a large garden or as a s   | hade tree. Gr   | •  |  | t in a shelt  | •  | tolerate strong  | winds. Although young plants are not capable of handling   |
| Best suited for a large garden or as a s frost mature plants will. It is fast grow   |   | rows to 6m tall and  | does bes   | t in a shelt  | •  | tolerate strong  | winds. Although young plants are not capable of handling   |
|  |   | rows to 6m tall and  | does bes   | it in a shelt   | •  | tolerate strong<br>PB18  | winds. Although young plants are not capable of handling \$30.00   |
| frost mature plants will. It is fast grow<br>Metrosideros excelsa<br>A tree up to 20m in heigh and produce   | ing and will to<br>]<br>es crimson to   | rows to 6m tall and<br>olerate coastal sites<br>brilliant red flowers  | does bes<br>5.<br>5 during D   | December 1  | ered situation, will not   | PB18   |  |
| frost mature plants will. It is fast grow<br>Metrosideros excelsa<br>A tree up to 20m in heigh and produce<br>drained soil. Protect young shoots from  | ing and will to<br>]<br>es crimson to   | rows to 6m tall and<br>olerate coastal sites<br>brilliant red flowers  | does bes<br>5.<br>5 during D<br>wind resi  | December 1<br>istant.   | ered situation, will not   | PB18   | \$30.00  |
| frost mature plants will. It is fast grow<br>Metrosideros excelsa<br>A tree up to 20m in heigh and produce<br>drained soil. Protect young shoots from<br>Metrosideros umbellata  | ing and will to<br>crimson to<br>n frost over fi  | rows to 6m tall and<br>olerate coastal sites<br>brilliant red flowers<br>rst few years. Very   | does bes<br>5.<br>5 during D<br>wind resi  | December 1<br>istant.<br>B3   | ered situation, will not<br>hrough to January. The<br>\$10.00  | PB18<br>Pohutukawa gr  | \$30.00<br>rows best close to the sea, but will grow in almost any well  |
| frost mature plants will. It is fast grow<br>Metrosideros excelsa<br>A tree up to 20m in heigh and produce<br>drained soil. Protect young shoots from<br>Metrosideros umbellata  | ing and will to<br>crimson to<br>n frost over fi  | rows to 6m tall and<br>olerate coastal sites<br>brilliant red flowers<br>rst few years. Very   | does bes<br>5.<br>5 during D<br>wind resi  | December 1<br>istant.<br>B3   | ered situation, will not<br>hrough to January. The<br>\$10.00  | PB18<br>Pohutukawa gr  | \$30.00  |
| frost mature plants will. It is fast grow<br>Metrosideros excelsa<br>A tree up to 20m in heigh and produce<br>drained soil. Protect young shoots from<br>Metrosideros umbellata<br>A small, very slow growing tree 3 - 6m<br>established will tolerate dryness (wate   | ing and will to<br>s crimson to<br>n frost over fi<br>high. It produ  | rows to 6m tall and<br>olerate coastal sites<br>brilliant red flowers<br>rst few years. Very<br>uces blood red flow  | does bes<br>s.<br>s during D<br>wind resi<br>P<br>ers Nov to   | December 1<br>istant.<br>B3<br>o March, 1   | ered situation, will not<br>hrough to January. The<br>\$10.00<br>akes many years before  | PB18<br>Pohutukawa gr  | \$30.00<br>rows best close to the sea, but will grow in almost any well  |
| frost mature plants will. It is fast grow<br>Metrosideros excelsa<br>A tree up to 20m in heigh and produce<br>drained soil. Protect young shoots from<br>Metrosideros umbellata<br>A small, very slow growing tree 3 - 6m  | ing and will to<br>s crimson to<br>n frost over fi<br>high. It produ  | rows to 6m tall and<br>olerate coastal sites<br>brilliant red flowers<br>rst few years. Very<br>uces blood red flow  | does bes<br>s.<br>s during D<br>wind resi<br>P<br>ers Nov to<br>lished). Fr  | December 1<br>istant.<br>B3<br>o March, 1   | ered situation, will not<br>hrough to January. The<br>\$10.00<br>akes many years before  | PB18<br>Pohutukawa gr  | \$30.00<br>rows best close to the sea, but will grow in almost any well  |
| frost mature plants will. It is fast grow<br>Metrosideros excelsa<br>A tree up to 20m in heigh and produce<br>drained soil. Protect young shoots from<br>Metrosideros umbellata<br>A small, very slow growing tree 3 - 6m<br>established will tolerate dryness (wate   | ing and will to<br>s crimson to<br>n frost over fi<br>high. It produ<br>r during dry v  | rows to 6m tall and<br>olerate coastal sites<br>brilliant red flowers<br>rst few years. Very<br>uces blood red flow<br>veather until establ  | does bes<br>s.<br>s during D<br>wind resi<br>ers Nov to<br>ished). Fr  | December 1<br>istant.<br>B3<br>o March, 1<br>rost hardy.<br>B3                                      | ered situation, will not<br>hrough to January. The<br>\$10.00<br>akes many years before<br>\$10.00   | PB18<br>Pohutukawa gr  | \$30.00<br>rows best close to the sea, but will grow in almost any well<br>ower. It will grow in most well drained soils and once<br>Canterbury sourced  |
| frost mature plants will. It is fast grow<br>Metrosideros excelsa<br>A tree up to 20m in heigh and produce<br>drained soil. Protect young shoots from<br>Metrosideros umbellata<br>A small, very slow growing tree 3 - 6m<br>established will tolerate dryness (wate<br>Muehlenbeckia astonii  | ing and will to<br>s crimson to<br>n frost over fi<br>high. It produ<br>r during dry v  | rows to 6m tall and<br>olerate coastal sites<br>brilliant red flowers<br>rst few years. Very<br>uces blood red flow<br>veather until establ  | does bes<br>s.<br>s during D<br>wind resi<br>ers Nov to<br>lished). Fr<br>P<br>nape <mark>d d</mark> ar  | December 1<br>istant.<br>B3<br>o March, 1<br>rost hardy.<br>B3                                      | ered situation, will not<br>hrough to January. The<br>\$10.00<br>akes many years before<br>\$10.00   | PB18<br>Pohutukawa gr  | \$30.00<br>rows best close to the sea, but will grow in almost any well<br>ower. It will grow in most well drained soils and once<br>Canterbury sourced  |
| frost mature plants will. It is fast grow<br>Metrosideros excelsa<br>A tree up to 20m in heigh and produce<br>drained soil. Protect young shoots from<br>Metrosideros umbellata<br>A small, very slow growing tree 3 - 6m<br>established will tolerate dryness (wate<br>Muehlenbeckia astonii<br>A shrub growing 1-2.5m tall with tangle<br>Myoporum laetum<br>Tree growing 4-6m high. Young plants  | ing and will to<br>s crimson to<br>n frost over fi<br>high. It produ<br>r during dry v<br>ed wiry stems<br>are frost tend                 | rows to 6m tall and<br>olerate coastal sites<br>brilliant red flowers<br>rst few years. Very<br>uces blood red flow<br>veather until establ<br>s and small heart sh<br>der. Best in fairly go                        | does bes<br>s.<br>s during D<br>wind resi<br>ers Nov to<br>ished). Fr<br>paped dar<br>p<br>od soil, b  | December 1<br>istant.<br>B3<br>o March, 1<br>rost hardy.<br>B3<br>rk green lea<br>B5                | ered situation, will not<br>hrough to January. The<br>\$10.00<br>akes many years before<br>\$10.00<br>aves. Very hardy, able t<br>\$10.00                              | PB18<br>Pohutukawa gr<br>the tree will flo<br>tolerate quite<br>PB18 | \$30.00<br>rows best close to the sea, but will grow in almost any well<br>ower. It will grow in most well drained soils and once<br>Canterbury sourced<br>e dry soil. Semi decideous  |
| frost mature plants will. It is fast grow<br>Metrosideros excelsa<br>A tree up to 20m in heigh and produce<br>drained soil. Protect young shoots from<br>Metrosideros umbellata<br>A small, very slow growing tree 3 - 6m<br>established will tolerate dryness (wate<br>Muehlenbeckia astonii<br>A shrub growing 1-2.5m tall with tangle<br>Myoporum laetum<br>Tree growing 4-6m high. Young plants a<br>locations. Can be trimmed for use as a                    | ing and will to<br>s crimson to<br>n frost over fi<br>high. It produ<br>r during dry v<br>ed wiry stems<br>are frost tend                 | rows to 6m tall and<br>olerate coastal sites<br>brilliant red flowers<br>rst few years. Very<br>uces blood red flow<br>veather until establ<br>s and small heart sh<br>der. Best in fairly go                        | does bes<br>s.<br>s during D<br>wind resi<br>ers Nov to<br>ished). Fr<br>paped dar<br>p<br>od soil, b  | December 1<br>istant.<br>B3<br>o March, 1<br>rost hardy.<br>B3<br>rk green lea<br>B5                | ered situation, will not<br>hrough to January. The<br>\$10.00<br>akes many years before<br>\$10.00<br>aves. Very hardy, able t<br>\$10.00                              | PB18<br>Pohutukawa gr<br>the tree will flo<br>tolerate quite<br>PB18 | \$30.00<br>rows best close to the sea, but will grow in almost any well<br>ower. It will grow in most well drained soils and once<br>Canterbury sourced<br>e dry soil. Semi decideous<br>\$30.00 Canterbury sourced  |
| frost mature plants will. It is fast grow<br>Metrosideros excelsa<br>A tree up to 20m in heigh and produce<br>drained soil. Protect young shoots from<br>Metrosideros umbellata<br>A small, very slow growing tree 3 - 6m<br>established will tolerate dryness (wate<br>Muehlenbeckia astonii<br>A shrub growing 1-2.5m tall with tangle<br>Myoporum laetum<br>Tree growing 4-6m high. Young plants  | ing and will to<br>s crimson to<br>n frost over fi<br>high. It produ<br>r during dry v<br>ed wiry stems<br>are frost tend                 | rows to 6m tall and<br>olerate coastal sites<br>brilliant red flowers<br>rst few years. Very<br>uces blood red flow<br>veather until establ<br>s and small heart sh<br>der. Best in fairly go                        | does bes<br>does bes<br>during D<br>wind resi<br>P<br>ers Nov to<br>lished). Fr<br>P<br>aped dar<br>P<br>od soil, to<br>onous.                 | December 1<br>istant.<br>B3<br>o March, 1<br>rost hardy.<br>B3<br>rk green lea<br>B5                | ered situation, will not<br>hrough to January. The<br>\$10.00<br>akes many years before<br>\$10.00<br>aves. Very hardy, able t<br>\$10.00                              | PB18<br>Pohutukawa gr<br>the tree will flo<br>tolerate quite<br>PB18 | \$30.00<br>rows best close to the sea, but will grow in almost any well<br>ower. It will grow in most well drained soils and once<br>Canterbury sourced<br>e dry soil. Semi decideous<br>\$30.00 Canterbury sourced  |
| frost mature plants will. It is fast grow<br>Metrosideros excelsa<br>A tree up to 20m in heigh and produce<br>drained soil. Protect young shoots from<br>Metrosideros umbellata<br>A small, very slow growing tree 3 - 6m<br>established will tolerate dryness (wate<br>Muehlenbeckia astonii<br>A shrub growing 1-2.5m tall with tangle<br>Myoporum laetum<br>Tree growing 4-6m high. Young plants a<br>locations. Can be trimmed for use as a                    | ing and will to<br>s crimson to<br>n frost over fi<br>high. It produ<br>r during dry v<br>ed wiry stems<br>are frost tend<br>hedge. Fruit | rows to 6m tall and<br>olerate coastal sites<br>brilliant red flowers<br>rst few years. Very<br>uces blood red flow<br>veather until establ<br>s and small heart sh<br>der. Best in fairly go<br>and leaves are pois | does bes<br>s.<br>s during D<br>wind resi<br>ers Nov to<br>ished). Fr<br>P<br>apped dar<br>od soil, b<br>onous.                                | December t<br>istant.<br>B3<br>o March, t<br>rost hardy.<br>B3<br>rk green lea<br>B5<br>out grows i | ered situation, will not<br>through to January. The<br>\$10.00<br>takes many years before<br>\$10.00<br>aves. Very hardy, able t<br>\$10.00<br>n poor dry soils. White | PB18<br>Pohutukawa gr<br>the tree will flo<br>tolerate quite<br>PB18 | \$30.00<br>rows best close to the sea, but will grow in almost any well<br>ower. It will grow in most well drained soils and once<br>Canterbury sourced<br>e dry soil. Semi decideous<br>\$30.00 Canterbury sourced<br>Jan. It is mainly used for a shelter plant, particularly in coastal |
| frost mature plants will. It is fast grow<br>Metrosideros excelsa<br>A tree up to 20m in heigh and produce<br>drained soil. Protect young shoots from<br>Metrosideros umbellata<br>A small, very slow growing tree 3 - 6m<br>established will tolerate dryness (wate<br>Muehlenbeckia astonii<br>A shrub growing 1-2.5m tall with tangle<br>Myoporum laetum<br>Tree growing 4-6m high. Young plants<br>locations. Can be trimmed for use as a<br>Myrsine australis | ing and will to<br>s crimson to<br>n frost over fi<br>high. It produ<br>r during dry v<br>ed wiry stems<br>are frost tend<br>hedge. Fruit | rows to 6m tall and<br>olerate coastal sites<br>brilliant red flowers<br>rst few years. Very<br>uces blood red flow<br>veather until establ<br>s and small heart sh<br>der. Best in fairly go<br>and leaves are pois | does bes<br>does bes<br>during D<br>wind resi<br>P<br>ers Nov to<br>lished). Fr<br>P<br>aped dar<br>P<br>od soil, to<br>onous.<br>P<br>verely. | December t<br>istant.<br>B3<br>o March, t<br>rost hardy.<br>B3<br>rk green lea<br>B5<br>out grows i | ered situation, will not<br>through to January. The<br>\$10.00<br>takes many years before<br>\$10.00<br>aves. Very hardy, able t<br>\$10.00<br>n poor dry soils. White | PB18<br>Pohutukawa gr<br>the tree will flo<br>tolerate quite<br>PB18 | \$30.00<br>rows best close to the sea, but will grow in almost any well<br>ower. It will grow in most well drained soils and once<br>Canterbury sourced<br>e dry soil. Semi decideous<br>\$30.00 Canterbury sourced<br>Jan. It is mainly used for a shelter plant, particularly in coastal |

| Neomrytus penduculata                       |  | PB3                         | \$10.00                                     | Canterbury sourced  |
|---|--|-----------------------------|---|---|
| A slow growing shrub or small tree, 2-3     | m. Produces tiny white flowers in Sur      | nmer, followe               | ed by orange-red berries w                  | hich attract birds. Plant in sun to semi-shade.                               |
| Nothofagus fusca                            |  | PB5                         | \$13.50                                     |   |
| It can usually reach about 10m in culti     | vation so is better suited to large gard   | lens. The sma               | Il oval leaves are mid to d                 | ark green, with leaves having a reddish tinge in winter. The beech prefers    |
| a cooler climate so is not a good tree fo   | or northern areas.                         | -                           |   |   |
| Nothofagus menziesii                        |  | PB5                         | \$13.50                                     |   |
| Grows to 10m in cultivation. When gro       | wn in an open situation, silver beech f    | f <mark>o</mark> rms handso | me spreading dome shap                      | ed canopy   |
| cliffortioides                              |  | PB5                         | \$13.50                                     | PB18 \$30.00 Canterbury sourced   |
| A spreading tree that grows up to 25m       | high. Hardy to frosts and tolerant of v    | wind exposure               | e. Grows well in wet bogg                   | or poorly drained soils as it needs adequate moisture. It prefers to be       |
| planted in a spot that gives it filtered su | unlight                                    | _                           | _   |   |
| Olearia arborescens                         |  | PB5                         | \$10.00                                     | Canterbury sourced  |
| Shrub 4m tall x 2 m wide.Produces cre       | amy-white flowers October to Januar        | ry. Prefers a s             | unny site, tolerant of exp                  | osure to wind and coastal exposure. Frost hardy.                              |
| Olearia avicenniaefolia                     |  | PB5                         | \$10.00                                     | Canterbury sourced  |
| A tree growing to 6m tall with thick wa     | vy leaves and a profusion of sweetly s     | cented white                | daisy like flowers January                  | to April. Does well in a sunny position, with a rock or two at the base to    |
| give the plant a cool root run. Very har    | dy and will tolerate very dry condition    | ns.                         | -   |   |
| Olearia cheesemanii                         |  | PB5                         | \$10.00                                     |   |
| flowering to quickly tidy the bush. Pref    | ers a sunny spot with good drainage.       |                             |   |   |
| Olearia coriacea                            |  | PB3                         | \$10.00                                     |   |
|   | seful as a low growing hedge. Plant in     | a well draine               | d, sunny position. Withsta                  | nds heavy frosts. Suitable for coastal planting.                              |
| Olearia cymbifolia                          |  | PB3                         | \$10.00                                     |   |
| Neat shrub with boat shaped leaves an       | d a erect habit up to1.2m. White flow      | vers with a ye              | llow centre from Novemb                     | er to January. Hardy, very drought resistant.                                 |
| Olearia dartonii                            | TC \$4.50                                  |                             |   | PB12 \$30.00  |
|   |  |                             |   | some maturity before it is seen to its best advantage. Its flowers are        |
| inconspicuous but quite fragrant, these     | are produced during Spring. Very ha        |                             | 1   | stal conditions.  |
| Olearia fragrantissima                      |  | PB3                         | \$10.00                                     |   |
| Grows to about 3m. Tiny yellowish gree      | en and fragrant flowerheads spring to      | early summe                 | er. Withstands dry cond <mark>it</mark>     | ions and tolerates strong winds.  |
| Olearia ilicifolia                          |  | PB3                         | \$10.00                                     | Canterbury sourced  |
|   |  | n December t                | hrough to January. The m                    | ountain holly requires a cool moist situation and is good for cold and partly |
| shaded situations. Will respond well to     | a light pruning.                           |                             | 1   |   |
| Olearia ilicifolia x moschata               |  | PB3                         | \$10.00                                     |   |
| White daisy flowers from Dec-Jan. Nee       | ds adequate moisture & good drainag        |                             | ll if in light shade. Not co <mark>n</mark> | nmon. 1.5m  |
| Olearia macrodonta                          |  | PB5                         | \$10.00                                     |   |
|   | -  | re during Oct               | ober though to January. T                   | nese are more profuse on older bushes. Its' foliage has a strong musky        |
| odour. Requires a cool moist situation,     | growing well in cold shady spots.          | 000                         |   |   |
| Olearia nummularifolia                      | 1  | PB3                         | \$10.00                                     |   |
| makes it suitable for dry and exposed p     | Jaces. It is useful and attractive as a lo |                             |   |   |
| Olearia odorata                             | 1 🖉  | PB5                         | \$10.00                                     |   |

| A deciduous shrub to 4m. Scented flo  | wers in sumn   | ner. Quite hardy.   |  |   |  |   |
|---|--|---|--|---|--|---|
| Olearia oleifolia   |  |   | PB3  | \$10.00   |  |   |
| A shrub growing up to 1.2m high, that   | produces wh  | nite flowers December t   | hrough to Janua  | ary. Good for dry and par   | tially shaded s  | ituations.  |
| Olearia paniculata  | 1  |   | PB5  | \$10.00   | PB12   | \$30.00   |
| Tree grows to about 4.6m tall. Produc   | es very fragra   | int creamy white flower   | s during Autum   | In which scent the air for  | many metres a  | around. Suited to dry soils and windy places, will not tolerate   |
| wet conditions. Commonly found in co  | bastal areas. I  | Makes an excellent hed  | ge.  |   |  |   |
| Olearia solandri  |  |   | PB5  | \$10.00   |  |   |
| A fairly rapid growing shrub that grow  | s 1.5 - 4.6m t   | all. During Jan and Feb i   | t produces sma   | ll white, vanilla scented f   | lowers. Very h   | ardy plant can tolerate heavy frosts, dry or exposed areas.   |
| Great plant for coastal conditions. Plan  | 1  | Good as a hedging plan  | t or for shelter.  |   |  |   |
| Olearia traversii   | тс   | \$4.50  | PB5  | \$10.00   |  |   |
| A small tree to 10 m high. It is extreme  | ely hardy, enj   | oying the most rigorous   | conditions and   | is particularly suited for  | planting in coa  | astal districts. Excellent hedge.   |
| Ozothamnus leptophylla  |  |   | PB3  | \$10.00   |  |   |
| A fast growing silver coloured shrub, t   | hat produces   | clusters of creamy flow   | er heads Nover   | mber-January and again d  | during March -   | April. Plant in full sun in a dry, exposed site. Frost and possun   |
| hardy. Good for erosion control and ic  | leal as a hedg   | ing plant.  |  |   |  |   |
| Ozothamnus leptophylla LCP  | тс   | \$4.50  |  |   |  | Canterbury sourced  |
| A golden coloured shrub growing 60 c  | m to 1.8m tal  | I. It produces creamy co  | oloured flowers  | . Found in riverbeds and  | sandy coastal a  | areas. For best effect it should be grown in an exposed   |
| position in full sun and in poor dry soil   | s. Will tolera   | te medium frosts.   |  |   |  |   |
| Ozothamnus vauvilliersii  |  |   | PB3  | \$10.00   |  |   |
|   |  | drier areas. Produces cl  | usters of white  | flowers. Prefers maximum  | m sunshine, dr   | y conditions and perfect drainage. Useful for growing in dry  |
| exposed places. Tolerant of medium f  | rosts.   |   | _  |   |  |   |
| Pennantia corymbosa   |  |   | PB3  | \$10.00   | PB18   | \$30.00   |
|   |  |   |  | ult it will form a round-he   | eaded tree of u  | up to 10m tall. It will produce clusters of waxy white, fragrant  |
| flowers during late Spring. It prefers t  | o be planted   | in moist soil in an open  |  |   |  |   |
| Pittosporum anomalum  |  |   | PB3  | \$10.00   |  |   |
| A small divaricating shrub growing to 2   | 1m. Small frag   | grant yellowish flowers.  | Grows in sun o   | r semi shade and prefers  |  |   |
| Pittosporum eugenioides   | 1  |   |  | i senn shaac ana preicis  | a well drained   | soil  |
| A quick growing trop from 6 12m tall  |  |   | PB5  | \$10.00   | PB18   | soil<br>\$30.00 Canterbury sourced  |
| A quick growing tree from 0-12m tail.   | Its' foliage is  | lemon scented (when c   | PB5  | \$10.00   | PB18   |   |
| garden conditions. Tolerant of mediur   |  |   | PB5<br>crushed) and it   | \$10.00   | PB18   | \$30.00 Canterbury sourced  |
|   |  |   | PB5<br>crushed) and it   | \$10.00   | PB18   | \$30.00 Canterbury sourced  |
| garden conditions. Tolerant of mediur<br>Pittosporum tenuifolium  | n frosts, wind<br>TC   | ds and coastal exposure.<br>\$4.50  | PB5<br>crushed) and it<br>PB5  | \$10.00<br>has highly fragrant honey<br>\$10.00   | PB18<br>y scented flowe<br>PB18  | \$30.00 Canterbury sourced<br>ers. Prefers an open sunny site, with moisture and average  |
| garden conditions. Tolerant of mediur<br>Pittosporum tenuifolium  | n frosts, wind<br>TC<br>s sweet, fragra  | ds and coastal exposure.<br>\$4.50<br>rant, bright purple flowe   | PB5<br>crushed) and it<br>PB5<br>rs Oct - Nov. W   | \$10.00<br>has highly fragrant honey<br>\$10.00   | PB18<br>y scented flowe<br>PB18  | \$30.00 Canterbury sourced<br>ers. Prefers an open sunny site, with moisture and average<br>\$30.00 Canterbury sourced  |
| garden conditions. Tolerant of medium<br>Pittosporum tenuifolium<br>A tree growing 4-6m high. It produces   | n frosts, wind<br>TC<br>s sweet, fragra  | ds and coastal exposure.<br>\$4.50<br>rant, bright purple flowe   | PB5<br>crushed) and it<br>PB5<br>rs Oct - Nov. W   | \$10.00<br>has highly fragrant honey<br>\$10.00   | PB18<br>y scented flowe<br>PB18  | \$30.00 Canterbury sourced<br>ers. Prefers an open sunny site, with moisture and average<br>\$30.00 Canterbury sourced  |
| garden conditions. Tolerant of medium<br>Pittosporum tenuifolium<br>A tree growing 4-6m high. It produces<br>conditions Used extensively for hedge<br>Plagianthus divaricatus   | n frosts, wind<br>TC<br>s sweet, fragra<br>s, can be kept<br>TC  | ds and coastal exposure.<br>\$4.50<br>ant, bright purple flowe<br>t to about 1.8m with reg<br>\$4.50  | PB5<br>crushed) and it<br>PB5<br>rs Oct - Nov. W<br>gular pruning.   | \$10.00<br>has highly fragrant honey<br>\$10.00<br>'ill thrive anywhere in alm  | PB18<br>y scented flowe<br>PB18<br>nost any soil or                      | \$30.00 Canterbury sourced<br>ers. Prefers an open sunny site, with moisture and average<br>\$30.00 Canterbury sourced<br>r climate. Is tolerant of medium frosts, wind and coastal   |
| garden conditions. Tolerant of medium<br>Pittosporum tenuifolium<br>A tree growing 4-6m high. It produces<br>conditions Used extensively for hedge<br>Plagianthus divaricatus   | n frosts, wind<br>TC<br>s sweet, fragra<br>s, can be kep<br>TC<br>The scented f  | ds and coastal exposure.<br>\$4.50<br>ant, bright purple flowe<br>t to about 1.8m with reg<br>\$4.50<br>flowers and fruit are bo  | PB5<br>crushed) and it<br>PB5<br>rs Oct - Nov. W<br>gular pruning.<br>th very small. T   | \$10.00<br>has highly fragrant honey<br>\$10.00<br>'ill thrive anywhere in alm  | PB18<br>y scented flowe<br>PB18<br>nost any soil or                      | \$30.00 Canterbury sourced<br>ers. Prefers an open sunny site, with moisture and average<br>\$30.00 Canterbury sourced<br>climate. Is tolerant of medium frosts, wind and coastal<br>Canterbury sourced   |
| garden conditions. Tolerant of medium<br>Pittosporum tenuifolium<br>A tree growing 4-6m high. It produces<br>conditions Used extensively for hedge<br>Plagianthus divaricatus<br>A dense twiggy shrub growing to 2m.  | n frosts, wind<br>TC<br>s sweet, fragra<br>s, can be kep<br>TC<br>The scented f  | ds and coastal exposure.<br>\$4.50<br>ant, bright purple flowe<br>t to about 1.8m with reg<br>\$4.50<br>flowers and fruit are bo  | PB5<br>crushed) and it<br>PB5<br>rs Oct - Nov. W<br>gular pruning.<br>th very small. T   | \$10.00<br>has highly fragrant honey<br>\$10.00<br>'ill thrive anywhere in alm  | PB18<br>y scented flowe<br>PB18<br>nost any soil or                      | \$30.00 Canterbury sourced<br>ers. Prefers an open sunny site, with moisture and average<br>\$30.00 Canterbury sourced<br>climate. Is tolerant of medium frosts, wind and coastal<br>Canterbury sourced   |
| garden conditions. Tolerant of medium<br>Pittosporum tenuifolium<br>A tree growing 4-6m high. It produces<br>conditions Used extensively for hedge<br>Plagianthus divaricatus<br>A dense twiggy shrub growing to 2m.<br>has value as one of the few plants that<br>Plagianthus regius | n frosts, wind<br>TC<br>s sweet, fragra<br>s, can be kept<br>TC<br>The scented t<br>t will tolerate<br>TC                    | Is and coastal exposure.<br>\$4.50<br>ant, bright purple flowe<br>t to about 1.8m with reg<br>\$4.50<br>flowers and fruit are bot<br>both salt laden winds a<br>\$4.50                              | PB5<br>crushed) and it<br>PB5<br>rs Oct - Nov. W<br>gular pruning.<br>th very small. T<br>ind wet soils.<br>PB5                    | \$10.00<br>has highly fragrant honey<br>\$10.00<br>'ill thrive anywhere in alm<br>'he natural habitat of P.di<br>\$10.00                                | PB18<br>y scented flowe<br>PB18<br>nost any soil or<br>ivaricatus is coa | \$30.00 Canterbury sourced<br>ers. Prefers an open sunny site, with moisture and average<br>\$30.00 Canterbury sourced<br>c climate. Is tolerant of medium frosts, wind and coastal<br>Canterbury sourced<br>astal marshes and estuaries. throughout N.Z For this reason it                             |
| garden conditions. Tolerant of medium<br>Pittosporum tenuifolium<br>A tree growing 4-6m high. It produces<br>conditions Used extensively for hedge<br>Plagianthus divaricatus<br>A dense twiggy shrub growing to 2m.<br>has value as one of the few plants that<br>Plagianthus regius | n frosts, wind<br>TC<br>s sweet, fragra<br>s, can be kept<br>TC<br>The scented t<br>t will tolerate<br>TC<br>s a divaricatir | ds and coastal exposure.<br>\$4.50<br>ant, bright purple flowe<br>t to about 1.8m with reg<br>\$4.50<br>flowers and fruit are bou<br>both salt laden winds a<br>\$4.50<br>ng juvenile form while th | PB5<br>crushed) and it<br>PB5<br>rrs Oct - Nov. W<br>gular pruning.<br>th very small. T<br>ind wet soils.<br>PB5<br>he adult becom | \$10.00<br>has highly fragrant honey<br>\$10.00<br>'ill thrive anywhere in alm<br>'he natural habitat of P.di<br>\$10.00<br>les a straight trunked tree | PB18<br>y scented flowe<br>PB18<br>nost any soil or<br>ivaricatus is coa | \$30.00 Canterbury sourced<br>ers. Prefers an open sunny site, with moisture and average<br>\$30.00 Canterbury sourced<br>climate. Is tolerant of medium frosts, wind and coastal<br>Canterbury sourced<br>astal marshes and estuaries. throughout N.Z For this reason it<br>\$30.00 Canterbury sourced |

| A small tree growing 4-5m, with share  | rp needle like fo | oliage. It is found na | turally from the N               | Marlborough Sounds     | to southern Westlan                    | d and will grow in most conditions, being very hardy. It can  |
|--|-------------------|------------------------|----------------------------------|------------------------|--|---|
| be clipped to maintain a bushy shap    | e and would ma    | ake a good hedging     | plant.                           |                        |  |   |
| Podocarpus nivalis                     |                   |                        | PB3                              | \$10.00                |  |   |
| This shrub is found in alpine and sub  | alpine areas thi  | roughout N.Z. It has   | a variable form,                 | being either prostrat  | e or erect and can gr                  | ow to about 1m high. Makes a good groundcover in a rock       |
| garden. Grows in a wide range of co    | nditions.         |                        |                                  | _                      |  |   |
| Podocarpus totara                      |                   |                        | PB5                              | \$10.00                |  | Canterbury sourced  |
| In the forest the Totara can reach 30  | )m, but under c   | ultivation it grows t  | o about 5-10m.  T                | he needle like leaves  | are olive green, wit                   | h the fresh growth being a brighter shade. Totara is suitable |
| for planting as a specimen or for hec  | lging and is not  | fussy about soil cor   | nditions.                        | _                      |  |   |
| Prumnopitys ferruginea                 |                   |                        | PB5                              | \$10.00                |  |   |
| Miro is slow growing and usually rea   | ches 5-10m in c   | cultivation. Trees o   | f bo <mark>th</mark> sexes are r | necessary for fruiting | . Plan <mark>t in</mark> a good moi    | st soil in semi shade.  |
| Prumnopitys taxifolia                  |                   |                        | PB5                              | \$10.00                | PB18                                   | \$30.00 Canterbury sourced                                    |
| The juvenile form has drooping tar     | igled branches    | with an orange hue     | and silvery foliag               | e. Matai will tolerate | drier soils than mirc                  | ).  |
| Pseudopanax arboreus                   | тс                | \$4.50                 | PB5                              | \$10.00                |  | Canterbury sourced  |
| Grows into a well branched rounded     | I tree of betwee  | en 3-6m high. Small    | purple berries are               | e attractive to birds. | It can be kept bushy                   | as it responds well to regular pruning. In humid areas it can |
| be prone to root rot, so should be gr  | own on dry site   | es with good air mo    | vement.                          |                        |  |   |
| Pseudopanax crassifolius               |                   |                        | PB3                              | \$10.00                |  | Canterbury sourced  |
| Eventually will develop into a round   | headed tree of    | about 5m. Sun or s     | nad <mark>e, d</mark> ry or mois | t Coastal tolerant Bla | ick be <mark>rri</mark> es attract bir | ds  |
| Pseudowintera colorata                 |                   |                        | PB3                              | \$10.00                | PB12                                   | \$30.00 Canterbury sourced                                    |
| In the garden it grows to a bushy sh   | rub of 2-3m. Th   | e colourful leaves a   | re yellowish gree                | n often mottled or sp  | peckled with red. It p                 | prefers a good soil and although it can tolerate quite dry    |
| conditions it does appreciate watering | ng during dry sp  | pells. Grow in sun o   | semi shade.                      |                        |  |   |
| Raukaua anomalus                       |                   |                        | PB3                              | \$10.00                |  | Canterbury sourced  |
| A shrub growing up to 2m high, four    | nd throughout N   | I.Z in forest and in s | crub. Tiny green                 | or fawn flowers in Jai | nuary and February,                    | fruiting during February and April.                           |
| Sophora chathamica                     |                   |                        | PB5                              | \$13.50                |  |   |
| Found mainly in coastal and lowland    | l areas. It becon | nes a moderate to la   | arge tree up to 10               | Om tall with one main  | n trunk. Plant in full s               | un or semi shade in any reasonable conditions with good       |
| drainage, do not like a water logged   | soil in winter.   |                        |                                  | _                      |  |   |
| Sophora microphylla                    | ТС                | \$4.50                 | PB5                              | \$10.00                |  | Canterbury sourced  |
|  | -                 | -                      | -                                |                        | 10 years and it does                   | n't flower during that time. Once mature, the plant will      |
| become a round headed tree and du      | iring spring it w | ill be covered with l  |                                  |                        | _                                      |   |
| Sophora prostrata                      |                   |                        | PB3                              | \$10.00                |  | Canterbury sourced  |
|  |                   |                        |                                  | close mound with ta    | ingly branches. The l                  | eaves are very small and the flowers too are smaller than any |
| other species and are yellow to oran   | g. They are bor   | ne sparsely and spo    |                                  | <b>-</b>               |  |   |
| Teucridium parvifolium                 |                   | -                      | PB5                              | \$10.00                |  |   |
|  |                   | nite flowers in sprin  | g and summer. Ro                 | equires regular pruni  | ng to maintain a goo                   | d shape. Suitable for dry open areas in sun or semi shade.    |
| Does not like overcrowding by other    | plants.           |                        |                                  |                        |  |   |

We also normally have stocks of the following

Pittosporums, Mountain green, Wrinkled Blue (Screenmaster), Stephens Island, Wai Iti, Tandarra Gold and many more Sophora Dragons Gold, Many Coprosma Species, Psuedopanax lessonii varieties, Psuedopanax laetus. Marlborough Rock Daisies, assorted Manukas and a good selection of Pohutakwas.

If you are not sure please ask as we do have access to many different varieties and are more than happy to obtain them for you.